MORNSUN®

20W, AC-DC converter



FEATURES

- Universal Input: 85 264VAC/100 370VDC
- ullet Operating temperature range: -40°C to +85°C
- High isolation voltage up to 4K VAC
- Regulated output, Low ripple & noise
- Output short circuit, over-current, over-voltage protection
- High efficiency, high reliability
- Plastic case, meets UL94V-0
- EMI performance meets CISPR32 / EN55032 CLASS B
- IEC62368, UL62368, EN62368 approval

LHE20-20Bxx series ——a compact size power converter offered by Mornsun. It features universal input voltage, taking both DC and AC input voltage, low power consumption, high efficiency, high reliability, safer isolation. It offers good EMC performance, which meet IEC62368, CISPR32/EN55032, UL62368 and EN62368 standards, and it's widely used in industrial, office and civil applications. For harsh EMC environment, the application circuit in the datasheet is strongly recommended.

Selection (Guide				
Certification	Model	Output Power	Nominal Output Voltage and Current	Efficiency (230VAC, %/Typ.)	Max. Capacitive Load (µF)
	LHE20-20B03	11.55W	3.3V/3500mA	73	36000
	LHE20-20B05	15.5W	5V/3100mA	77	12240
LII /CE/CB	LHE20-20B09		9V/2100mA	79	5600
UL/CE/CB	LHE20-20B12	LHE20-20B12 20W LHE20-20B15	12V/1600mA	81	5000
	LHE20-20B15		15V/1300mA	82	3000
	LHE20-20B24		24V/850mA	84	900

Note: "Part No. with suffix of "A2" means chassis mounting and suffix of "A4" means DIN-Rail mounting (e.g. LHE20-20B03A2 means chassis mounting; LHE20-20B03A4 means DIN-Rail mounting)

Input Specifications						
Item	Operating Conditions	Min.	Тур.	Max.	Unit	
Innut Voltago Dango	AC input	85		264	VAC	
Input Voltage Range	DC input	100		370	VDC	
Input frequency		47		63	Hz	
	115VAC			0.60		
Input current	230VAC			0.34		
115VAC			20		Α	
Inrush current	230VAC	-	30			
Recommended External Input Fuse		2A/	250V, slow fu	ising, necess	ary	
Hot Plug		Unavailable				

Output Specifications					
Item	Operating Conditions	Min.	Тур.	Max.	Unit
O. 4-14 \/-14 A	3.3V output		±3		
Output Voltage Accuracy	Other output		±2		%
Line Regulation	egulation Full load - ±0.5		76		
Load Regulation	0%-100% load		±1		
Ripple & Noise*	20MHz bandwidth (peak-peak value)		50	100	mV
Temperature Coefficient			±0.02		%/°C
Short Circuit Protection		Hiccu	ups, Continuo	ous, self-reco	very
Over-current Protection			≥110%lo, self-recovery		

MORNSUN®

MORNSUN GUANGZHOU SCIENCE & TECHNOLOGY CO.,LTD.

MORNSUN®

	3.3V/5VDC output	≤7.5VDC	≤7.5VDC (Output voltage clamp or hiccur			
	9 VDC output	≤15VDC	≤15VDC (Output voltage clamp or hiccup)			
Over-voltage Protection	12V/15VDC output	≤20VDC	≤20VDC (Output voltage clamp or hiccup)			
	24VDC output	≤30VDC	≤30VDC (Output voltage clamp or hiccup)			
Min. Load		0			%	
	115VAC input		15			
Hold-up Time	230VAC input		80		ms	
Note: * Ripple and noise tested with methods.	"parallel cable" method, Testing at rated load.	please see AC-DC Converte	er Application I	<i>Notes</i> for spec	cific operation	

General Spec	ifications						
Item		Operating Conditions	Min.	Тур.	Max.	Unit	
Isolation Voltage	Input-output	Test time: 1min (leakage current<5mA)	4000	-	-	VAC	
Operating Temperat	ure		-40	-	+85	°C	
Storage Temperature			-40		+105	٠	
Storage Humidity				-	95	%RH	
M/ 1 P T 1		Wave-soldering $260 \pm 5^{\circ}$; time: 5 - 10s					
Welding Temperature	Ð	Manual-welding		360 ± 10°C; time: 3 - 5s			
		-40℃ to -10℃	2.0				
		+50°C to +70°C	3.0		-	%/ ℃	
Power Derating		+70°C to +85°C	2.0				
-		85 - 100VAC	1.67				
	240 - 264VAC 0.83				%/VAC		
Safety Standard			IEC62368/E	N62368/UL62	368		
Safety-regulated Ce	rtification		IEC62368/EN62368/UL62368				

Physical Specification	ns	
Casing Material		Black flame-retardant and heat-resistant plastic (UL94 V-0)
Package Dimensions	Horizontal package	62.00*45.00*22.50 mm
	A2 chassis mounting	96.10*54.00*31.00 mm
	A4 Din-Rail mounting	96.10*54.00*35.60 mm
	Horizontal package	95g (Typ.)
Weight	A2 chassis mounting	145g(Typ.)
	A4 Din-Rail mounting	185g(Typ.)
Cooling method		Free air convection

EMC	C Specifications			
EMI	CE	CISPR32/EN55032	CLASS B	
LIVII	RE	CISPR32/EN55032	CLASS B	
	ESD	IEC/EN61000-4-2	Contact ±6KV/Air ±8KV	Perf. Criteria B
	RS	IEC/EN61000-4-3	10V/m	perf. Criteria A
	FFF	IEC/EN61000-4-4	±2KV	perf. Criteria B
	EFT	IEC/EN61000-4-4	±4KV (See Fig. 2 for recommended circuit)	perf. Criteria B
EMS		IEC/EN61000-4-5	line to line ±1KV	perf. Criteria B
	Surge	IEC/EN61000-4-5	line to line ±2KV /line to ground ±4KV	perf. Criteria B
			(See Fig. 2 for recommended circuit)	pon. Onlond b
	CS	IEC/EN61000-4-6	10Vr.m.s	perf. Criteria A
	Voltage dips, short interruptions and voltage variations	IEC/EN61000-4-11	0%,70%	perf. Criteria B

MORNSUN®

Safety Class

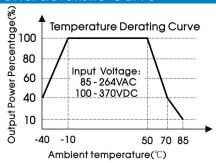
MTBF

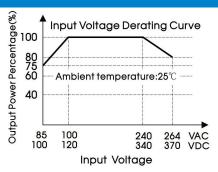
MORNSUN GUANGZHOU SCIENCE & TECHNOLOGY CO.,LTD.

CLASS II

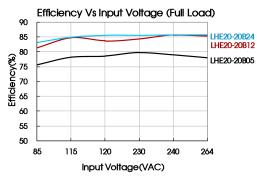
MIL-HDBK-217F@25°C > 300,000 h

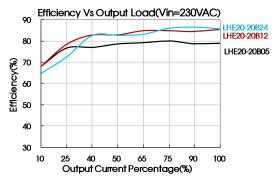
Product Characteristic Curve





Note: ①When input 85-100VAC/240-264VAC/100-120VDC/340-370VDC, it need to be voltage derated on basis of temperature derating; ②This product is suitable for use in natural air cooling environments, if in a closed environment, please contact our company's FAE.





Design Reference

1. Typical application circuit

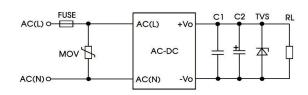


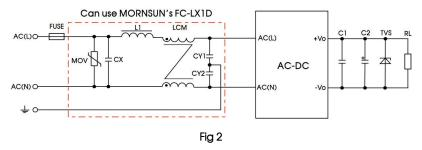
Fig. 1

Model	C2(µF)	FUSE	MOV	TVS
LHE20-20B03	680			SMBJ7.0A
LHE20-20B05	680	0.4 (0.50) ()		SMBJ7.0A
LHE20-20B09	470	2A/250V slow	01.41/2000	SMBJ12A
LHE20-20B12	220	fusing, necessary	S14K300	SMBJ20A
LHE20-20B15	220	Hecessary		SMBJ20A
LHE20-20B24	68			SMBJ30A

Note:

Output filtering capacitor C2 is electrolytic capacitor, it is recommended to apply electrolytic capacitor with high frequency and low resistance. For capacitance and current of capacitor please refer to manufacture's datasheet. Capacitor voltage reduced to at least 80%. C1 is ceramic capacitor, which is used to filter high-frequency noise. TVS is a recommended component to protect post-circuits if converter fails.

2. EMC solution-recommended circuit

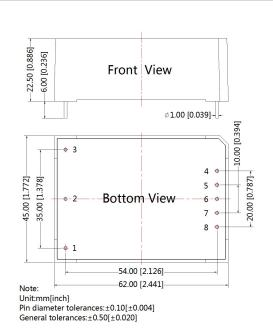


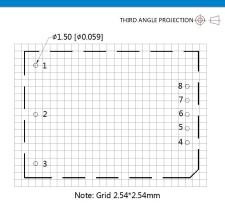
MORNSUN®

Element model	Recommended value
MOV	\$14K300
CY1 CY2	1000pF/400VAC
CX	0.1μF/275VAC
LCM	10mH, recommended to use MORNSUN's FL2D-Z5-103
L1	4.7μH/2A
FC-LX1D	2KV/4KV EMC filter
FUSE	3.15A/250V slow fusing, necessary

3. For more information Please find the application note on www.mornsun-power.com

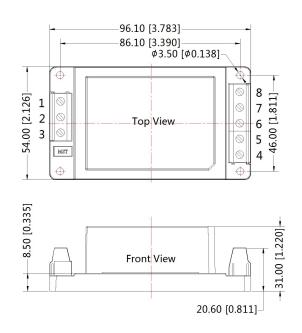
Dimensions and Recommended Layout





Pin-Out			
Pin	Function		
1	No pin		
2	AC(N)		
3	AC(L)		
4	+Vo		
5	No Pin		
6	No Pin		
7	No Pin		
8	-Vo		

A2 Dimensions





Pin-Out		
Pin	Function	
1	NC	
2	AC(N)	
3	AC(L)	
4	+Vo	
5	NC	
6	NC	
7	NC	
8	-Vo	

Note: Unit:mm[inch] Wire range : 24-12 AWG Tightening torque: Max 0.4 N·m General tolerances:±1.0[±0.040]

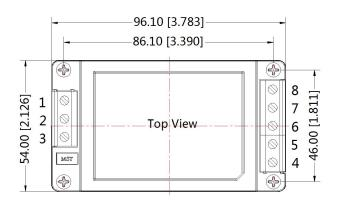
MORNSUN®

MORNSUN GUANGZHOU SCIENCE & TECHNOLOGY CO.,LTD.

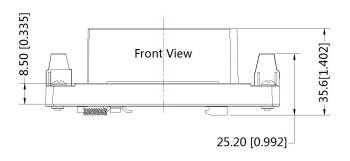
MORNSUN®

A4 Dimensions





Pin-Out			
Pin	Function		
1	NC		
2	AC(N)		
3	AC(L)		
4	+Vo		
5	NC		
6	NC		
7	NC		
8	-Vo		



Note: Unit: mm[inch] Wire range: 24-12 AWG Tightening torque: Max 0.4 N·m

Mounting rail: TS35, rail needs to connect safety ground

General tolerances: $\pm 1.0[\pm 0.040]$

Note:

- 1. Packing information please refer to Product Packing Information which can be downloaded from <u>www.mornsun-power.com</u>. Packing bag number: 58220006(Horizontal package); 58220010 (A2/A4 package);
- 2. Unless otherwise specified, parameters in this datasheet were measured under the conditions of Ta=25 °C , humidity<75% with nominal input voltage and rated output load;
- 3. All index testing methods in this datasheet are based on our Company's corporate standards;
- 4. We can provide product customization service, please contact our technicians directly for specific information;
- 5. Products are related to laws and regulations: see "Features" and "EMC";
- 6. Our products shall be classified according to ISO14001 and related environmental laws and regulations, and shall be handled by qualified units.

Mornsun Guangzhou Science & Technology Co., Ltd.

Address: No. 5, Kehui St. 1, Kehui Development Center, Science Ave., Guangzhou Science City, Luogang District, Guangzhou, P. R. China Tel: 86-20-38601850-8801 Fax: 86-20-38601272 E-mail: info@mornsun.cn

MORNSUN®

MORNSUN GUANGZHOU SCIENCE & TECHNOLOGY CO.,LTD.