

## Central Semiconductor Corp.

www.centralsemi.com

## DESCRIPTION:

The CENTRAL SEMICONDUCTOR CMR1-02 Series 1.0 Amp Surface Mount Silicon Rectifier is a high quality, well constructed, highly reliable component designed for use in all types of commercial, industrial, entertainment, computer, and automotive applications. To order devices on 12mm Tape and Reel (3000/13" Reel), add TR13 suffix to part number.

# MARKING CODE: SEE MARKING CODE TABLE ON FOLLOWING PAGE


## FEATURES:

- Special selections available
- "C" bend construction provides strain relief when mounted on pc board
- Low cost when mounted on pc
  Superior lot to lot consistency Glass passivated chip
- High reliability

## MAXIMUM RATINGS: (T<sub>A</sub>=25°C unless otherwise noted)

	SYMBOL	CMR1-02	<u>CMR1-04</u>	CMR1-06	<u>CMR1-10</u>	UNITS
Peak Repetitive Reverse Voltage	V <sub>RRM</sub>	200	400	600	1000	V
DC Blocking Voltage	VR	200	400	600	1000	V
RMS Reverse Voltage	V <sub>R(RMS)</sub>	140	280	420	700	V
Average Forward Current (T <sub>A</sub> =75°C)	lo		1.	.0		А
Peak Forward Surge Current, tp=8.3ms	IFSM		3	0		А
Operating and Storage Junction Temperature	T <sub>J</sub> , T <sub>stg</sub>		-65 to	+175		°C
Thermal Resistance	ΘJL		2	0		°C/W

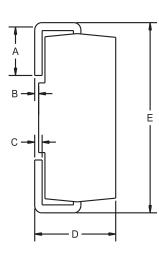
SYMBOL	TEST CONDITIONS	MAX	UNITS
I <sub>R</sub>	V <sub>R</sub> =Rated V <sub>RRM</sub>	10	μA
I <sub>R</sub>	V <sub>R</sub> =Rated V <sub>RRM</sub> , T <sub>A</sub> =125°C	50	μA
VF	I <sub>F</sub> =1.0A	1.1	V

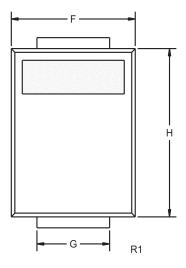




SURFACE MOUNT GENERAL PURPOSE SILICON RECTIFIER 1 AMP, 200 THRU 1000 VOLTS

## SMB CASE - MECHANICAL OUTLINE





DEVICE	MARKING CODE		
CMR1-02	C02		
CMR1-04	C04		
CMR1-06	C06		
CMR1-10	C10		

DIMENSIONS							
	INCHES		MILLIMETERS				
SYMBOL	MIN	MAX	MIN	MAX			
A	0.030	0.060	0.76	1.52			
В	0.004	0.008	0.10	0.20			
С	0.006	0.012	0.15	0.30			
D	0.086	0.096	2.18	2.44			
E	0.200	0.220	5.08	5.59			
F	0.130	0.150	3.30	3.81			
G	0.077	0.083	1.96	2.11			
Н	0.160	0.180	4.06	4.57			
SMB (REV: R1							

R5 (3-February 2010)

www.centralsemi.com

## **OUTSTANDING SUPPORT AND SUPERIOR SERVICES**



## **PRODUCT SUPPORT**

Central's operations team provides the highest level of support to insure product is delivered on-time.

- Supply management (Customer portals)
- Inventory bonding
- Consolidated shipping options

- Custom bar coding for shipments
- Custom product packing

## DESIGNER SUPPORT/SERVICES

Central's applications engineering team is ready to discuss your design challenges. Just ask.

- Free quick ship samples (2<sup>nd</sup> day air)
- Online technical data and parametric search
- SPICE models
- Custom electrical curves
- Environmental regulation compliance
- Customer specific screening
- Up-screening capabilities

- Special wafer diffusions
- PbSn plating options
- Package details
- Application notes
- Application and design sample kits
- Custom product and package development

## CONTACT US

## **Corporate Headquarters & Customer Support Team**

Central Semiconductor Corp. 145 Adams Avenue Hauppauge, NY 11788 USA Main Tel: (631) 435-1110 Main Fax: (631) 435-1824 Support Team Fax: (631) 435-3388 www.centralsemi.com

Worldwide Field Representatives: www.centralsemi.com/wwreps

Worldwide Distributors: www.centralsemi.com/wwdistributors

For the latest version of Central Semiconductor's **LIMITATIONS AND DAMAGES DISCLAIMER**, which is part of Central's Standard Terms and Conditions of sale, visit: <u>www.centralsemi.com/terms</u>

www.centralsemi.com

