

Harvatek 3.0mm ROUND LED LAMP HV-47B2004M

Official Product	HV-47B2004M	Customer Part No.		Data Sheet No.
	********	******		CDAE-010-191
Specifications are subject to change without notice. Data and drawings herein are copyrighted.		Nov. 11 2019	Version of 1.1	Page 1/11



DISCLAIMER

HARVATEK reserves the right to make changes without further notice to any products herein to improve reliability, function or design. HARVATEK does not assume any liability arising out of the application or use of any product or circuit described herein; neither does it convey any license under its patent rights, nor the rights of others.

LIFE SUPPORT POLICY

HARVATEK's products are not authorized for use as critical components in life support devices or systems without the express written approval of the President of HARVATEK or HARVATEK INTERNATIONAL. As used herein:

- 1. Life support devices or systems are devices or systems which, (a) are intended for surgical implant into the body, or (b) support or sustain life, and (c) whose failure to perform when properly used in accordance with instructions for use provided in the labeling, can be reasonably expected to result in a significant injury of the user.
- 2. A critical component in any component of a life support device or system whose failure to perform can be reasonably expected to cause the failure of the life support device or system, or to affect its safety or effectiveness.

Official Product	HV-47B2004M	Customer Part No.		Data Sheet No.
	*********	******		CDAE-010-191
Specifications are subject to change without notice. Data and drawings herein are copyrighted.		Nov. 11 2019	Version of 1.1	Page 2/11



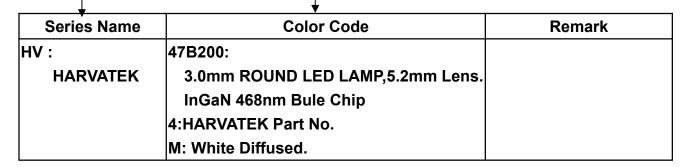
Compliance and Certification

ISO9002, QS9000 and ISO14001 Certified RoHS Compliant



Orderable Information





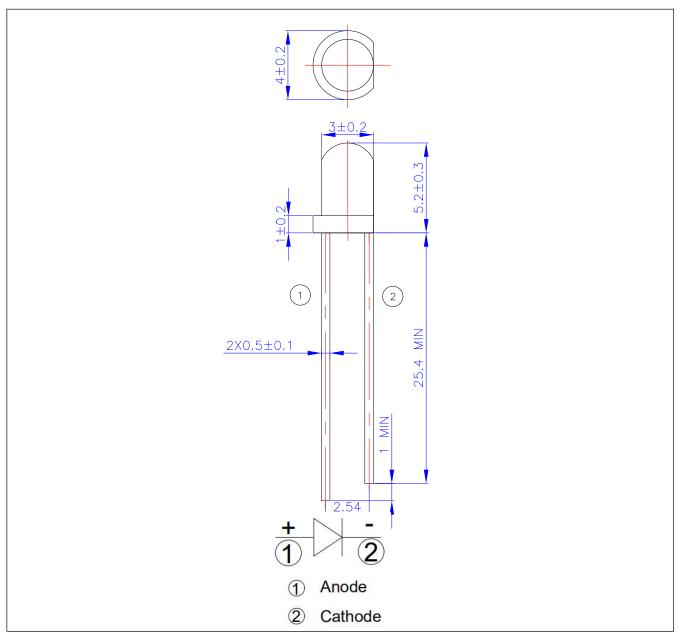
Features:

- Stable Color
- Popular 3.0mm through hole package, 5.2mm lens height.
- White Diffused lens.

Official Product	HV-47B2004M	Customer Part No.		Data Sheet No.
	*********	******		CDAE-010-191
Specifications are subject to change without notice. Data and drawings herein are copyrighted.		Nov. 11 2019	Version of 1.1	Page 3/11



Package Dimensions:



Notes:

- 1.All dimensions are millimeters.
- 2. Tolerance is +/-0.25mm unless otherwise noted.
- 3. Specifications are subject to change without notice.

Official Product	HV-47B2004M	Customer Part No.		Data Sheet No.
	*********	******		CDAE-010-191
Specifications are subject to change without notice. Data and drawings herein are copyrighted.		Nov. 11 2019	Version of 1.1	Page 4/11



Absolute Maximum Ratings at Ta=25℃

Parameter	Symbol	Rating	Unit
Forward Current	${ m I}_{ m F}$	30	mA
Operating Temperature	Topr	-40to+85	$^{\circ}$
Storage Temperature	Tstg	-40to+100	${\mathbb C}$
Soldering Temperature*1	Tsol	260±5	$^{\circ}$
Power Dissipation	P_d	114	mW
Reverse Voltage	V_R	5	V
Peak Forward Current*2	$ m I_{FP}$	0.1	A

^{*1:}Soldering time \leq 5 seconds. *2:Pulse Width \leq 100 μ s and Duty \leq 1%

Official Product	HV-47B2004M	Customer Part No.		Customer Part No.		Data Sheet No.
	********	********		CDAE-010-191		
Specifications are subject to change without notice. Data and drawings herein are copyrighted.		Nov. 11 2019	Version of 1.1	Page 5/11		



Electrical and Optical Characteristic

Parameter	Symbol	Condition	Min.	Тур.	Max.	Unit
Forward Voltage	V_{F}	I _F =20 mA	/	3.0	3.8	V
Reverse Current	I_R	V _R = 5 V	/	/	10	μΑ
Luminous Intensity	I_{V}	I _F =20 mA	100	300	/	mcd
Viewing Angle	201/2	I _F =20 mA	/	50	/	deg
Dominant Wavelength	$\lambda_{ m d}$	I _F =20 mA	463	468	/	nm
Peak Wavelength	λρ	I _F =20 mA	460	465	/	nm
Spectrum Radiation Bandwidth	Δλ	I _F =20 mA	/	25	/	nm

Notes: θ 1/2 is the angle from optical centerline where the luminous intensity is 1/2 the optical centerline value.

Official Product	HV-47B2004M	Customer Part No.		Data Sheet No.
	*********	*******		CDAE-010-191
	Specifications are subject to change without notice. Data and drawings herein are copyrighted.		Version of 1.1	Page 6/11



Specifications for Bin Grading:

	lv (mcd)				
Grade	Min.	Min.			
R	100	200			
S	160	320			
T	250	500			
U	400	800			
V	630	1250			
W	1000	2000			
X	1600	3200			
Y	2500	4500			

	λd (nm)				
Grade	Min.	Max.			
2	463	466.5			
3	465.5	468. 5			
4	467. 5	470.5			
5	469. 5	472.5			
6	471.5	474.5			
7	473. 5	476. 5			
8	475. 5	478. 5			
9	477. 5	480			

Notes:

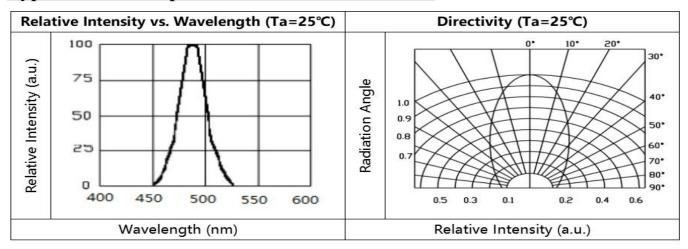
1.Luminous intensity:+/-15%.

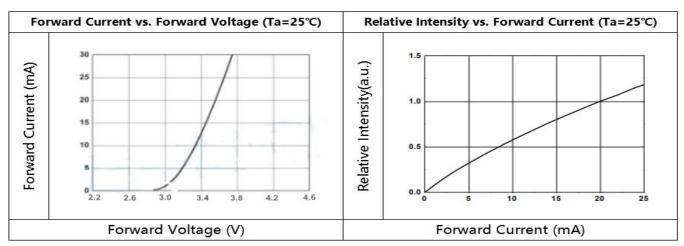
2.Wavelength: +/-1nm

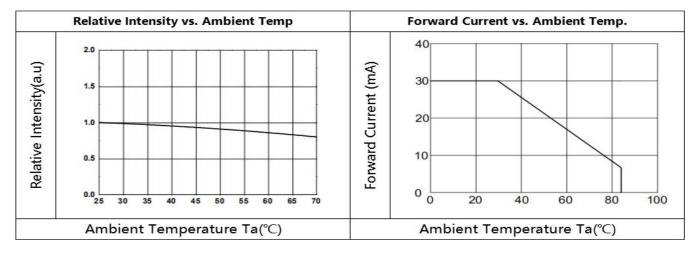
Official Product	HV-47B2004M	Customer Part No.		Data Sheet No.
	*********	********		CDAE-010-191
Specifications are subject to change without notice. Data and drawings herein are copyrighted.		Nov. 11 2019	Version of 1.1	Page 7/11



Typical Electro-Optical Characteristics Curves







Official Product	HV-47B2004M	Customer Part No.		Data Sheet No.
	*********	*******		CDAE-010-191
Specifications are subject to change without notice. Data and drawings herein are copyrighted.		Nov. 11 2019	Version of 1.1	Page 8/11



Reliability test items and conditions:

The reliability of products shall be satisfied with items listed below.

Confidence level: 97%

LTPD:3%

No	Item	Test Conditions	Test Hours/Cycle	Sample Size	Failure Judgment Criteria	Ac/Er
1	Solder Heat	TEMP:260°C±5°C	10 SEC	76 PCS		0/1
2	Temperature Cycle	H:+100°C 15min ∫ 5min L:-40°C 15min	300 CYCLES	76 PCS		0/1
3	Thermal Shock	H:+100°C 5min ∫ 10sec L:-10°C 5min	300 CYCLES	76 PCS	$Iv \le Ivt*0.5$ or	0/1
4	High Temperature Storage	TEMP:100℃	1000 HRS	76 PCS	Vf≧U or Vf≦L	0/1
5	Low Temperature Storage	TEMP:-40℃	1000 HRS	76 PCS		0/1
6	DC Operating Life	TEMP:25℃ IF=20mA	1000 HRS	76 PCS		0/1
7	High Temperature / High Humidity	85℃/85%RH	1000 HRS	76 PCS		0/1

Note: Ivt: To test Iv value of the chip before the reliability test.

Iv: The test value of the chip that has completed the reliability test

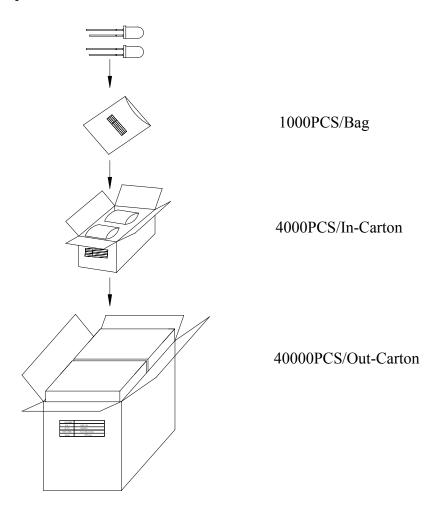
U: Upper Specification Limit

L: Lower Specification Limit

Official Product	HV-47B2004M	Customer Part No.		Data Sheet No.
	********	*******		CDAE-010-191
Specifications are subject to change without notice. Data and drawings herein are copyrighted.		Nov. 11 2019	Version of 1.1	Page 9/11



Packing Specification:





Official Product	HV-47B2004M	Customer Part No.		Data Sheet No.
	*********	********		CDAE-010-191
Specifications are subject to change without notice. Data and drawings herein are copyrighted.		Nov. 11 2019	Version of 1.1	Page 10/11



Revision History

Revision	Page	Version No.	Revision Date
Initial Release		1.0	09-18-2018
Modifies Dominant Wavelength	6	1.1	11-11-2019

Official Product	HV-47B2004M	Customer Part No.		Data Sheet No.
	*********	******		CDAE-010-191
Specifications are subject to change without notice. Data and drawings herein are copyrighted.		Nov. 11 2019	Version of 1.1	Page 11/11