

Harvatek 3.0mm Round LED LAMP with Holder HV-I7UG50H-MP9A

| Official Product | HV-I7UG50H-MP9A | Customer Part No. | | Data Sheet No. |
|---|-----------------|-------------------|----------------|-----------------|
| | ********* | ****** | | HV-I7UG50H-MP9A |
| Specifications are subject to change without notice. Data and drawings herein are copyrighted. | | Nov. 11 2019 | Version of 1.1 | Page 1/11 |



DISCLAIMER

HARVATEK reserves the right to make changes without further notice to any products herein to improve reliability, function or design. HARVATEK does not assume any liability arising out of the application or use of any product or circuit described herein; neither does it convey any license under its patent rights, nor the rights of others.

LIFE SUPPORT POLICY

HARVATEK's products are not authorized for use as critical components in life support devices or systems without the express written approval of the President of HARVATEK or HARVATEK INTERNATIONAL. As used herein:

- 1. Life support devices or systems are devices or systems which, (a) are intended for surgical implant into the body, or (b) support or sustain life, and (c) whose failure to perform when properly used in accordance with instructions for use provided in the labeling, can be reasonably expected to result in a significant injury of the user.
- 2. A critical component in any component of a life support device or system whose failure to perform can be reasonably expected to cause the failure of the life support device or system, or to affect its safety or effectiveness.

| Official Product | HV-I7UG50H-MP9A | Customer Part No. | | Data Sheet No. |
|---|-----------------|-------------------|----------------|-----------------|
| | ********* | ****** | | HV-I7UG50H-MP9A |
| Specifications are subject to change without notice. Data and drawings herein are copyrighted. | | Nov. 11 2019 | Version of 1.1 | Page 2/11 |



Compliance and Certification

ISO9002, QS9000 and ISO14001 Certified RoHS Compliant



Orderable Information

H V - I7 UG 50 H - M P9 A



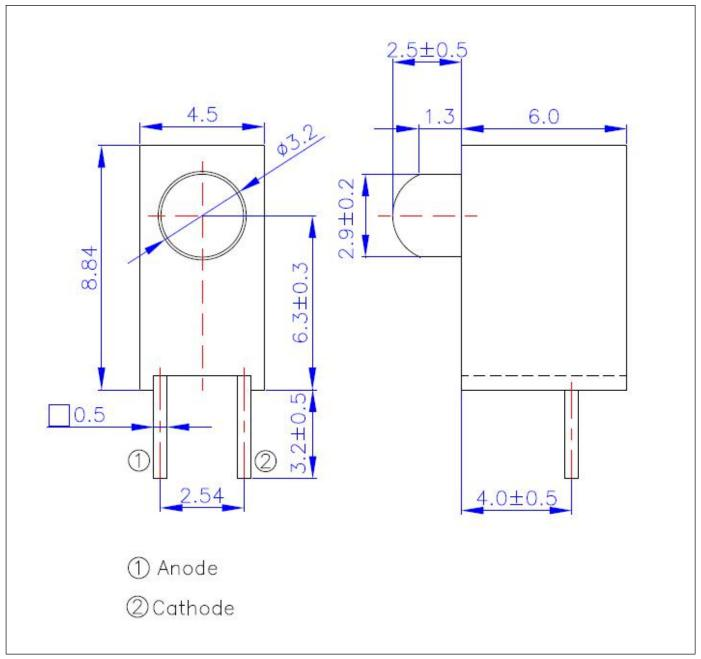
| Series Name | Color Code | Remark |
|-------------|-----------------------------------|--------|
| HV: | I7UG : | |
| HARVATEK | 3.0mm Round LED Lamp With Holder. | |
| | With AlGaInP 571nm Green Chip. | |
| | 50 : Viewing angle 50 deg. | |
| | H : HARVATEK Part No. | |
| | MP9 : Square HOLDER. | |
| | A:1LAMP | |

Features:

- Stable Color
- Popular 3.0mm through hole package.
- Green Diffused lens

| Official Product | HV-I7UG50H-MP9A | Customer Part No. | | Customer Part No. | | Data Sheet No. |
|---|-----------------|-------------------|----------------|-------------------|--|----------------|
| | ********* | ****** | | HV-I7UG50H-MP9A | | |
| Specifications are subject to change without notice. Data and drawings herein are copyrighted. | | Nov. 11 2019 | Version of 1.1 | Page 3/11 | | |





Notes:

- 1.All dimensions are millimeters.
- 2. Tolerance is +/-0.25mm unless otherwise noted.
- 3. Specifications are subject to change without notice.

| Official Product | HV-I7UG50H-MP9A | Customer Part No. | | Customer Part No. | | Data Sheet No. |
|---|-----------------|-------------------|----------------|-------------------|--|----------------|
| | ********* | ****** | | HV-I7UG50H-MP9A | | |
| Specifications are subject to change without notice. Data and drawings herein are copyrighted. | | Nov. 11 2019 | Version of 1.1 | Page 4/11 | | |



Absolute Maximum Ratings at Ta=25°C

| Parameter | Symbol | Rating | Unit |
|-------------------------|-------------|-----------|---------------|
| Forward Current | ${ m I_F}$ | 30 | mA |
| Operating Temperature | Topr | -40to+85 | ${\mathbb C}$ |
| Storage Temperature | Tstg | -40to+100 | ${\mathbb C}$ |
| Soldering Temperature*1 | Tsol | 260±5 | ${\mathbb C}$ |
| Power Dissipation | P_d | 75 | mW |
| Reverse Voltage | V_R | 5 | V |
| Peak Forward Current*2 | $ m I_{FP}$ | 0.1 | A |

^{*1:}Soldering time \leq 5 seconds. *2:Pulse Width \leq 100 μ s and Duty \leq 1%

| Official Product | HV-I7UG50H-MP9A | Customer Part No. | | Customer Part No. | | Data Sheet No. |
|---|-----------------|-------------------|----------------|-------------------|--|----------------|
| | ****** | ****** | | HV-I7UG50H-MP9A | | |
| Specifications are subject to change without notice. Data and drawings herein are copyrighted. | | Nov. 11 2019 | Version of 1.1 | Page 5/11 | | |



Electrical and Optical Characteristic

| Parameter | Symbol | Condition | Min. | Тур. | Max. | Unit |
|------------------------------|------------------|-----------------------|------|------|------|------|
| Forward Voltage | V_{F} | I _F =20 mA | / | 2.0 | 2.5 | V |
| Reverse Current | I_R | V _R = 5 V | / | / | 10 | μΑ |
| Luminous Intensity | $I_{ m V}$ | I _F =20 mA | 20 | 72 | 300 | mcd |
| Viewing Angle | 201/2 | I _F =20 mA | / | 50 | / | deg |
| Dominant Wavelength | $\lambda_{ m d}$ | I _F =20 mA | 566 | 571 | 576 | nm |
| Peak Wavelength | λρ | I _F =20 mA | 569 | 574 | / | nm |
| Spectrum Radiation Bandwidth | Δλ | I _F =20 mA | / | 25 | / | nm |

Notes: θ 1/2 is the angle from optical centerline where the luminous intensity is 1/2 the optical centerline value.

| Official Product | HV-I7UG50H-MP9A | Customer Part No. | | Customer Part No. | | Data Sheet No. |
|---|-----------------|-------------------|----------------|-------------------|--|----------------|
| | ********* | ****** | | HV-I7UG50H-MP9A | | |
| Specifications are subject to change without notice. Data and drawings herein are copyrighted. | | Nov. 11 2019 | Version of 1.1 | Page 6/11 | | |



Specifications for Bin Grading:

| | lv (mcd) | | | | |
|-------|----------|------|--|--|--|
| Grade | Min. | Min. | | | |
| M | 20 | 32 | | | |
| N | 25 | 50 | | | |
| Р | 40 | 80 | | | |
| Q | 63 | 125 | | | |
| R | 100 | 200 | | | |
| S | 160 | 300 | | | |

| λd (nm) | | | | |
|---------|------|------|--|--|
| Grade | Min. | Max. | | |
| 5 | 566 | 569 | | |
| 3 | 568 | 571 | | |
| 7 | 570 | 573 | | |
| 8 | 572 | 575 | | |
| 9 | 574 | 576 | | |

Notes:

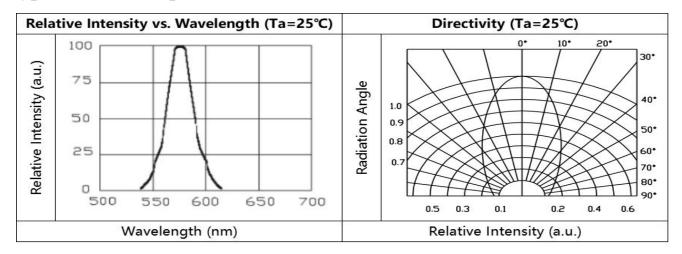
1.Luminous intensity:+/-15%.

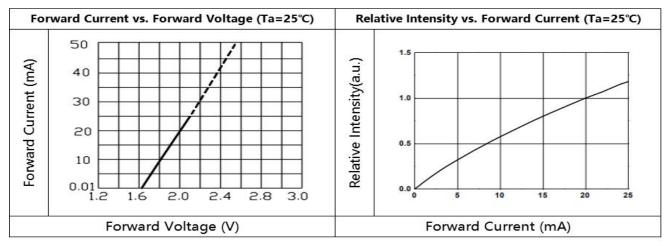
2.Wavelength: +/-1nm

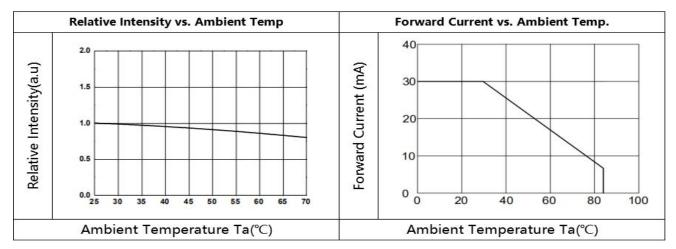
| Official Product | HV-I7UG50H-MP9A | Customer Part No. | | Data Sheet No. |
|---|-----------------|-------------------|----------------|-----------------|
| | ********* | ****** | | HV-I7UG50H-MP9A |
| Specifications are subject to change without notice. Data and drawings herein are copyrighted. | | Nov. 11 2019 | Version of 1.1 | Page 7/11 |



Typical Electro-Optical Characteristics Curves







| Official Product | HV-I7UG50H-MP9A | Customer Part No. | | Data Sheet No. |
|--|-----------------|-------------------|----------------|-----------------|
| | ****** | ******** | | HV-I7UG50H-MP9A |
| Specifications are subject to change without notice. Data and drawings herein are copyrighted. | | Nov. 11 2019 | Version of 1.1 | Page 8/11 |



Reliability test items and conditions:

The reliability of products shall be satisfied with items listed below.

Confidence level: 97%

LTPD:3%

| No | Item | Test Conditions | Test Hours/Cycle | Sample Size | Failure Judgment Criteria | Ac/Er |
|----|-------------------------------------|-------------------------------------|---------------------|----------------|---------------------------|-------|
| 1 | Solder Heat | TEMP:260°C±5°C | 10 SEC | 76 PCS | | 0/1 |
| 2 | Temperature Cycle | H:+100°C 15min ∫ 5min L:-40°C 15min | 300 CYCLES | 76 PCS | | 0/1 |
| 3 | Thermal Shock | H:+100°C 5min ∫ 10sec L:-10°C 5min | 300 CYCLES | 76 PCS | $Iv \le Ivt*0.5$ or | 0/1 |
| 4 | High Temperature Storage | TEMP:100℃ | 1000 HRS | 76 PCS | Vf≧U or | 0/1 |
| 5 | Low Temperature Storage | TEMP:-40℃ | 1000 HRS | 76 PCS | Vf≦L | 0/1 |
| 6 | DC Operating Life | TEMP:25℃ IF=20mA | 1000 HRS | 76 PCS | | 0/1 |
| 7 | High Temperature / High Humidity | 85℃/85%RH | 1000 HRS | 76 PCS | | 0/1 |

Note: Ivt: To test Iv value of the chip before the reliability test.

Iv: The test value of the chip that has completed the reliability test

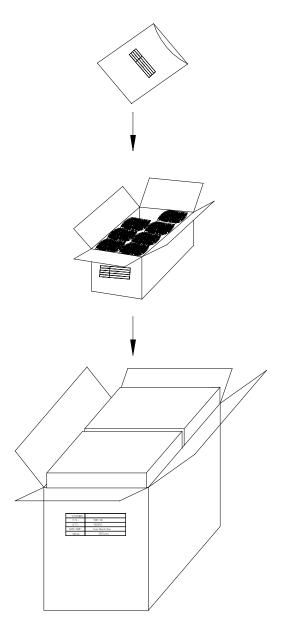
U: Upper Specification Limit

L: Lower Specification Limit

| Official Product | HV-I7UG50H-MP9A | Customer Part No. | | Data Sheet No. |
|---|-----------------|-------------------|----------------|-----------------|
| | ********* | ******** | | HV-I7UG50H-MP9A |
| Specifications are subject to change without notice. Data and drawings herein are copyrighted. | | Nov. 11 2019 | Version of 1.1 | Page 9/11 |



Packing Specification:



500PCS/Bag

2000PCS/In-Carton

20000PCS/Out-Carton



| Official Product | HV-I7UG50H-MP9A | Customer Part No. | | Data Sheet No. |
|---|-----------------|-------------------|----------------|-----------------|
| | ******** | ******** | | HV-I7UG50H-MP9A |
| Specifications are subject to change without notice. Data and drawings herein are copyrighted. | | Nov. 11 2019 | Version of 1.1 | Page 10/11 |



Revision History

| Revision | Page | Version No. | Revision Date |
|------------------------------|------|-------------|---------------|
| Initial Release | | 1.0 | 11-10-2017 |
| Modifies Dominant Wavelength | 6 | 1.1 | 11-11-2019 |
| | | | |
| | | | |
| | | | |
| | | | |
| | | | |

| Official Product | HV-I7UG50H-MP9A | Customer Part No. | | Data Sheet No. |
|---|-----------------|-------------------|----------------|-----------------|
| | ******* | ******** | | HV-I7UG50H-MP9A |
| Specifications are subject to change without notice. Data and drawings herein are copyrighted. | | Nov. 11 2019 | Version of 1.1 | Page 11/11 |