# **MORNSUN®**

# WRB\_SP-2W Series 2W, WIDE INPUT, SINGLE OUTPUT DIP PACKAGE DC-DC CONVERTER



#### **FEATURES**

- 2:1 wide input voltage range
- Operating temperature: -40°C ~+85°C
- 1.5KVDC isolation
- · Metal shielding package
- No heat sink required
- Short circuit protection
- Industry standard pinout
- MTBF>1,000,000 hours
- RoHS Compliance

PRODUCT PROGRAM							
	Input		Output				
Part Number	Voltage (VDC)		Voltage	Current (mA)		Efficiency (%, Min./Typ.)	
	Nominal	Range	Max.*	(VDC)	Max.	Min.	(/0,
WRB1205SP-2W	12	9-18	22	5	400	40	71/73
WRB2405SP-2W	24	18-36	40	5	400	40	75/77
Note:1.*Input voltage	can't exceed	this value,	or will cause	the perman	ent damage		<b>-</b>

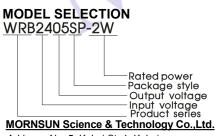
ISOLATION SPECIFICATIONS					
Item	Test conditions	Min.	Typ.	Max.	Units
Isolation voltage	Tested for 1 minute and 1mA max	1500			VDC
Isolation resistance	Test at 500VDC	1000			ΜΩ
Isolation capacitance	Input/Output, 100KHz/1V		47		pF

COMMON SPEC	FICATIONS				
Item	Test conditions	Min.	Тур.	Max.	Units
Storage humidity				95	%
Operating temperature		-40		85	
Storage temperature		-55		125	°C
Lead temperature	1.5mm from case for 10 seconds			300	
No-load Power			0.15		W
Cooling		ı	ree air c	onvection	n
Short circuit protection		Continuous, automatic recovery			
Case material		Copper, Nickel Plated			
MTBF		1000			K hours
Weight			14		g

#### **APPLICATIONS**

The WRB\_SP-2W series are specially designed for applications where a wide range input voltage power supplies are isolated from the input power supply in a distributed power supply system on a circuit board. These products apply to:

- Where the voltage of the input power supply is wide range (voltage range ≤ 2:1);
- 2) Where isolation is necessary between input and output(isolation voltage ≤1500VDC);
- Where the regulation of the output voltage and the output ripple noise are demanded.



Address: No. 5, Kehui St. 1, Kehui development center, Science Ave., Guangzhou Science City, Luogang district, Guangzhou,P.R.China.
Tel: 86-20-38601850
Fax:86-20-38601272

Http://www.mornsun-power.com

OUTPUT SPECIFICATIONS					
Item	Test conditions	Min.	Typ.	Max.	Units
Output power	See above products program	0.2		2	W
Positive voltage accuracy	Refer to recommended circuit		±1	±3	
Load regulation	From 10% to 100% load		±0.5	±1	%
Line regulation	Input voltage from low to high		±0.2	±0.5	
Temperature drift(Vout)	Refer to recommended circuit			±0.03	%/°C
Ripple & Noise*	20MHz Bandwidth		50	100	mVp-p
Switching frequency	100% load, input voltage range		300		KHz

\*Test ripple and noise by "parallel cable" method. See detailed operation instructions at Testing of Power Converter section, application notes.

### **APPLICATION NOTE**

#### 1) Requirement On Output Load

In order to ensure the product operate efficiently and reliably, in addition to a max load (namely full load), a minimum load is specified for this kind of DC/DC converter. Make sure the specified range of input voltage is not exceeded, the minimum output load no less than 10% load. If the actual load is less than the specified minimum load, the output ripple may increase sharply while its efficiency and reliability will reduce greatly. If the actual output power is very small, please add an appropriate resistor as extra loading, or contact our company for other lower output power products.

#### 2) Recommended Circuit

All the WRB\_SP-2W series have been tested according to the following recommended testing circuit before leaving factory (Figure 1).

If you want to further decrease the input/output ripple, you can increase capacitance properly or choose capacitors with low ESR. However, the capacitance of the output filter capacitor must be proper. If the capacitance is too big, a startup problem might arise. For every channel of output, provided the safe and reliable operation is ensured, the greatest capacitance of its filter capacitor sees (Table 1). General:

Cin: 12V 100μF 24V 10μF~47μF Cout: 10μF/100mA

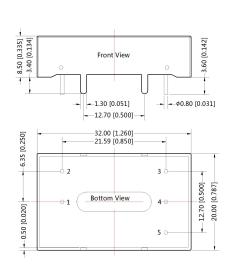
#### 3) Input Current

When it is used in unregulated power supply, be sure that the fluctuating range of the power supply and the rippled voltage do not exceed the module standard. Input current of power supply should afford the startup current of this kind of DC/DC module (See figure 2).

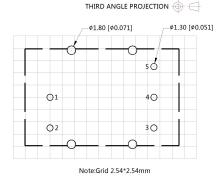
General: Vin=12V lave =439mA Vin=24V lave =208mA

# 4) No parallel connection or plug and play

**OUTLINE DIMENSIONS & PIN CONNECTIONS** 

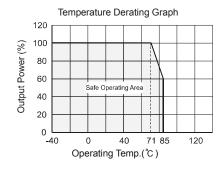


Unit :mm[inch]
Pin diameter tolerances :±0.10[±0.004]
General tolerances:±0.50[±0.020]

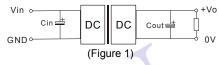


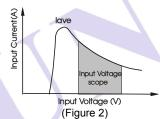
Pin-Out				
Pin	Function			
1	Vin			
2	GND			
3	0V			
4	No Pin			
5	+Vo			

## **TYPICAL CHARACTERISTICS**



#### **RECOMMEDED CIRCUIT**





Output External Capacitor Table(Table 1)

Single Vout (VDC)	Cout (µF)	
5	1000	

#### Note

- 1.Packing Information please refer to 'Product Packing Information'. The Packing bag number of Horizontal package: 58210011;
- 2. Recommend to use module with more than 10% load, if not, the ripple of the product may exceeds the specification, but does not affect the reliability of the product;
- 3.Operation under 10% load will not damage the converter; However, they may not meet all specification listed.
- All specifications measured at Ta=25°C, humidity<75%, nominal input voltage and rated output load unless otherwise specified.</li>
- 5.In this datasheet, all the test methods of indications are based on corporate standards
- 6.Only typical models listed, other models may be different, please contact our technical person for more details.