MORNSUN®

1W/2W, ULTRA SMALL SIZE AC/DC converter



FEATURES

- Wide Input voltage Range: 85~305VAC,120~430VDC
- AC and DC dual-use(input from the same terminal)
- Small size, low Ripple and Noise
- Low standby power consumption ,high efficiency, green power
- Output short circuit, over-output current protections
- EMC meets EN55022, EN55024
- Meet IEC61000, UL60950 and IEC60950 standards
- PCB mounting, Chassis mounting, Din-Rail mounting available

LD01(02)-10Bxx series---- is a compact size power converter offered by Mornsun. It features Wide input voltage, taking both DC and AC input voltage, low power consumption, high efficiency, high reliability, safer isolation. It offers good EMC performance, and is UL & CE certified, and widely used in industrial, electricity, instruments, telecommunication and civil applications.

Note: Please refer to Design Reference when module being used in a bad EMC environment.

Selection	Guide				
Certification	Part No.	Output Power	Nominal Output Voltage and Current(Vo/Io)	Efficiency (230VAC, %/Typ.)	Max. Capacitive Load (µF)
	LD01-10B03		3.3V/300mA	63	4000
	LD01-10B05		5V/200mA	68	4000
	LD01-10B09	1W	9V/111mA	72	2200
	LD01-10B12	IVV	12V/83mA	73	2200
	LD01-10B15		15V/67mA	74	1000
LII (OF	LD01-10B24		24V/42mA	75	680
UL/CE	LD02-10B03		3.3V/600mA	65	4000
	LD02-10B05		5V/400mA	70	4000
_	LD02-10B09	0)4/	9V/222mA	72	2200
	LD02-10B12	2W	12V/167mA	76	2200
	LD02-10B15		15V/133mA	76	1000
	LD02-10B24		24V/83mA	78	680

Input Specifications						
Item	Operating Conditions		Min.	Тур.	Max.	Unit
In most Malthaura Dava are	AC input		85		305	VAC
Input Voltage Range	DC input		120		430	VDC
Input Frequency			47		63	Hz
	115VAC	LD01 models	-		0.037	A
		LD02 models	-		0.055	
Input Current	230VAC	LD01 models	-		0.021	
		LD02 models	-		0.031	
1 1 0 1	115VAC		-	7		
Inrush Current	230VAC			14		Α
Leakage Current					0.15	mA
Recommended External Input Fuse(Special package series include fuse)				1A/30	OV 慢断	
Hot Plug				Unav	ailable	

MORNSUN®

Output Specifications					
Item	Operating Conditions	Min.	Тур.	Max.	Unit
	3.3V output		±6		
Output Voltage Accuracy	Other output		±5		%
Line Regulation	Full load		±2		76
Load Regulation	10%-100% load		±5		
Ripple & Noise*	20MHz bandwidth (peak-peak value)		100	200	mV
Temperature Coefficient			±0.04		%/℃
Stand-by Power Consumption				0.2	W
Short Circuit Protection Continuous, and auto resume					
	LD01-10Bxx	110%~400% IO can auto resume			
Over-current Protection	LD02-10Bxx	120%~240	120%~240% IO can auto resume		
Hold-up Time 230VAC input 50		ms			
Note: * Ripple and Noise are measured by	the method of parallel lines, please see AC-DC Convert	er Application Note	es for specific o	operation meth	nods.

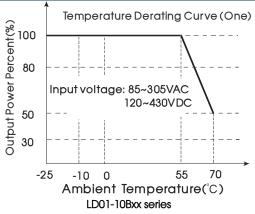
General Spe	cifications						
Item		Operating Conditions	Min.	Тур.	Max.	Unit	
Isolation Voltage	Input-output	Tested for 1 minute	3000			VAC	
Operating Temperature			-25		+70	°C	
Storage Temperature			-25		+85	C	
Storage Humidity				-	95	%RH	
Switching Frequency				-	100	KHz	
		-25°C∼-10°C	1.33	-		0/ /**	
Power Derating		+55°C∼+70°C	3.3			%/℃	
Safety Standard			IEC60950/E	N60950/UL60	0950		
Safety Certification			EN60950/UI	EN60950/UL60950			
Safety Class			CLASSII	CLASSII			
MTBF			MIL-HDBK-2	MIL-HDBK-217F@25°C > 300,000 h			

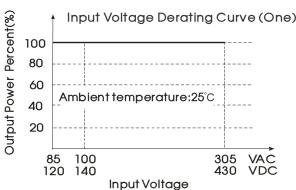
Physical Specifications				
Casing Material		Black flame-retardant and heat-resistant plastic (UL94-V0)		
Dimension	Horizontal package/A2S chassis mounting/A4S Din-Rail mounting	Refer to the Dimensions		
Weight Horizontal package/A2S chassis mounting/A4S Din-Rail mounting		20g /40g /60g (Typ.)		
Cooling Method		Free convection		

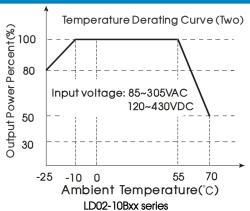
EMC	Specifications				
EN 41	CE	CISPR22/EN55022, CLASS B			
EMI	RE	CISPR22/EN55022, CLASS B			
	ESD	IEC/EN 61000-4-2 ±4KV/±8KV	perf. Criteria B		
	RS	IEC/EN 61000-4-3 10V/m	perf. Criteria A		
	EFT	IEC/EN 61000-4-4 ±2KV (See Fig. 2 for recommended circuit)	perf. Criteria B		
EMS	Surge	IEC/EN 61000-4-5 ±1KV/±2KV (See Fig. 2 for recommended circuit)	perf. Criteria B		
EIVIO	CS	IEC/EN61000-4-6 10Vr.m.s	perf. Criteria A		
	PFM	IEC/EN61000-4-8 10A/m	perf. Criteria A		
	Voltage dips, short interruptions and voltage variations immunity	IEC/EN61000-4-11 0%-70%	perf. Criteria B		

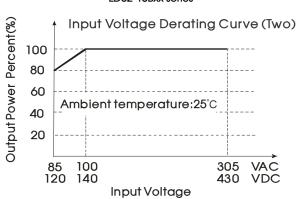
MORNSUN®

Product Characteristic Curve

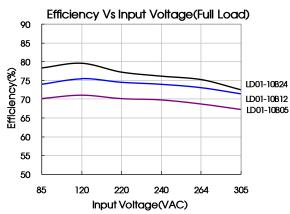


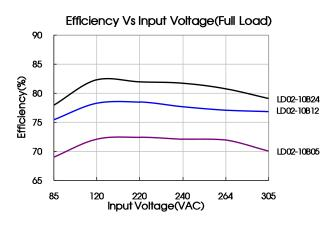


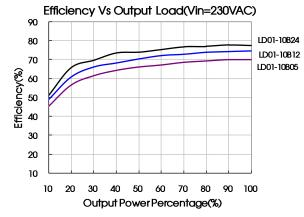


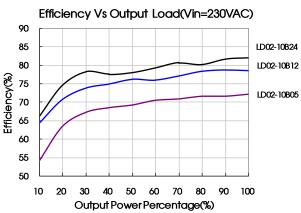


Note: ①LD02-10Bxx series input voltage should be derated based on temperature derating when it is 85~100VAC/120~140VDC;
②This product is suitable for use in natural air cooling environments, if in a closed environment, please contact our company's FAE.



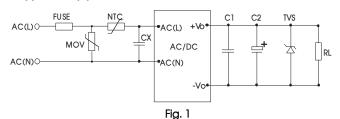






Design Reference

1. Typical application circuit



Model	C1 (µF)	C2 (µF)	TVS
LD01(02)-10B03		220	SMBJ7.0A
LD01(02)-10B05		220	SMBJ7.0A
LD01(02)-10B09	,	120	SMBJ12A
LD01(02)-10B12	 	120	SMBJ20A
LD01(02)-10B15		120	SMBJ20A
LD01(02)-10B24		68	SMBJ30A

Note: Output filtering capacitor C2 is electrolytic capacitor, it is recommended to use high frequency and low impedance electrolytic capacitor. Fo capacitance and current of capacitor please refer to manufacture's datasheet. Capacitor withstand voltage derating should be 80% or above. C1 is ceramic capacitor, which is used to filter high-frequency noise. TVS is a recommended component to protect post-circuits if converter fails. External input FUSE is recommended to use 1A/300V; external input MOV is recommended to use \$14K350; external input NTC is recommended to use 10D-11; external input CX is recommended to use 0.47µF/305VAC.

2. EMC solution-recommended circuit

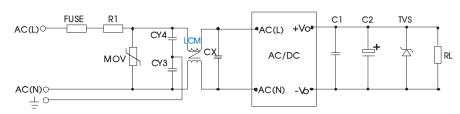
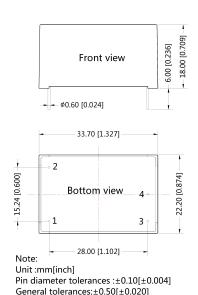


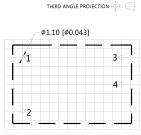
Fig 2

Components	Recommend Parameter
MOV	S14K350
CY3	2.2nF/400V
CY4	2.2nF/400V
CX	0.47µF/305VAC
LCM	10 mH, recommended to use MORNSUN's FL2D-Z5-103
R1	47Ω/3w
FUSE	1A/300V, slow blow, it must be connected to FUSE

3. For more information about Mornsun EMC Filter products, please visit <u>www.mornsun-power.com</u> to download the Selection Guide of EMC Filter

LD01(02)-10Bxx Dimensions and Recommended Layout





Note : Grid 2.54*2.54mm

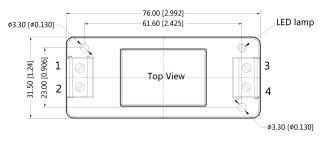
Pin-Out		
Pin	Function	
1	AC(N)	
2	AC(L)	
3	-Vo	
4	+Vo	

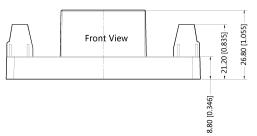
MORNSUN[®]



LD01(02)-10BxxA2S Chassis mounting Dimensions





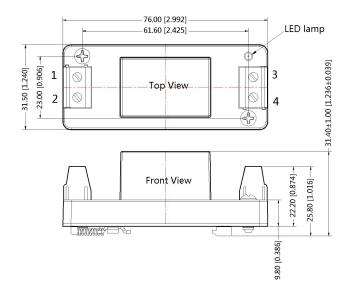


Pin-Out		
Pin	Function	
1	AC(N)	
2	AC(L)	
3	+Vo	
4	-Vo	

Note:

Unit:mm[inch]
Wire range : 24~12 AWG
General tolerances:±0.50[±0.020]

LD01(02)-10BxxA4S Din-Rail mounting Dimensions





Pin-Out	
Pin	Function
1	AC(N)
2	AC(L)
3	+Vo
4	-Vo

Note:

Unit:mm[inch]

Wire range: 24~12 AWG

General tolerances: ±0.50[±0.020]



Notes:

- Packing information please refer to Product Packing Information which can be downloaded from <u>www.mornsun-power.com</u>. LD01 (02)
 Packing bag number: 58220014(Horizontal package), 58220022(A2S/A4S package);
- If the product is not operated within the required load range, the product performance cannot be guaranteed to comply with all parameters in the datasheet;
- 3. Unless otherwise specified, parameters in this datasheet were measured under the conditions of Ta=25 °C, humidity<75% with nominal input voltage and rated output load;
- 4. All index testing methods in this datasheet are based on our Company's corporate standards;
- 5. The performance parameters of the product models listed in this manual are as above, but some parameters of non-standard model products may exceed the requirements mentioned above. Please contact our technicians directly for specific information;
- 6. We can provide product customization service;
- 7. Specifications are subject to change without prior notice.

MORNSUN Guangzhou Science & Technology Co., Ltd.

Address: No. 5, Kehui St. 1, Kehui Development Center, Science Ave., Guangzhou Science City, Luogang District, Guangzhou, P. R. China Tel: 86-20-38601850-8801 Fax: 86-20-38601272 E-mail: info@mornsun.cn

MORNSUN®