# GRM21BR71A106KA73#

"#" indicates a package specification code.





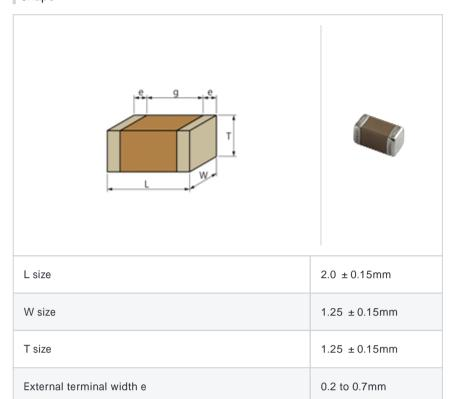


0.7mm min.

0805 (2012)

< List of part numbers with package codes >  $\mathsf{GRM21BR71A106KA73L} \ , \ \mathsf{GRM21BR71A106KA73K}$ 

## Shape



### Notes

Volt. & temp. derating recommended product

#### References

Packaging	Specifications	Minimum quantity
L	180mm Embossed taping	3000
K	330mm Embossed taping	10000

Mass (typ.)		
1 piece	19mg	
180mm Reel	108g	

## Specifications

Size code in inch(mm)

Distance between external terminals g

Capacitance	10μF ±10%
Rated voltage	10Vdc
Temperature characteristics (complied standard)	X7R(EIA)
Capacitance change rate	± 15.0%
Temperature range of temperature characteristics	-55 to 125
Operating temperature range	-55 to 125

1 of 2

## Attention

1. This datasheet is downloaded from the website of Murata Manufacturing Co., Ltd. Therefore, it 's specifications are subject to change or our products in it may be discontinued without advance notice. Please check with our sales representatives or product engineers before ordering.

2. This datasheet has only typical specifications because there is no space for detailed specifications.

Therefore, please review our product specifications or consult the approval sheet for product specifications before ordering.

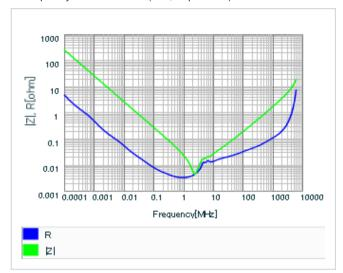


muRata Murata Manufacturing Co., Ltd.

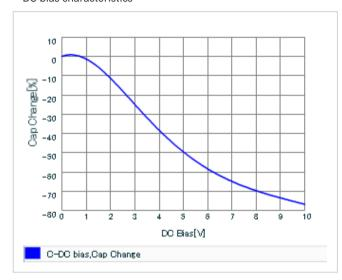
URL: http://www.murata.co.jp/

Last updated: 2013/11/20

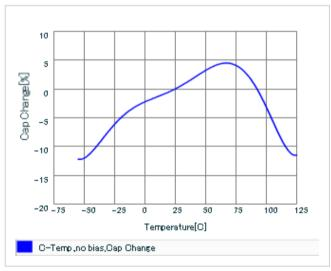
Frequency characteristics (ESR, Impedance)



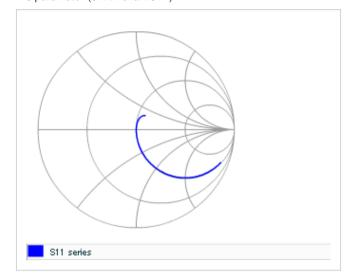
DC bias characteristics



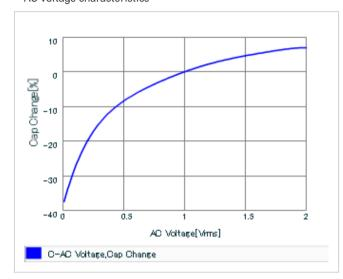
Capacitance - temperature characteristics



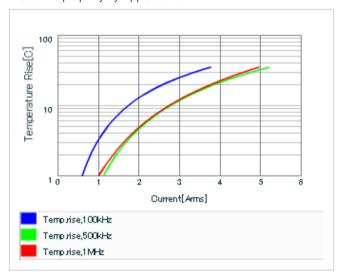
S parameter (Smith chart S11)



AC voltage characteristics



Calorific property by ripple current



2 of 2

This PDF data has only typical specifications because there is no space for detailed specifications.

Therefore, please reviewour product specifications or consult the approval sheet for product specifications before ordering.

muRata Murata Manufacturing Co., Ltd.

Last updated: 2013/11/20