# **MORNSUN®**

0.25W, Fixed input voltage, isolated & unregulated single output









- Continuous short-circuit protection
- lacktriangle Operating temperature range: -40 $^\circ$ C to +105 $^\circ$ C
- Compact SIP package
- Isolation voltage: 1.5K VDC
- No external component required
- International standard pin-out
- IEC60950, UL60950, EN60950 approval
- B\_S-W2R2 series are specially designed for applications where an isolated voltage is required in a distributed power supply system. They are suitable for
- 1. Where the voltage of the input power supply is stable (voltage variation: ±10%Vin);
- 2. Where isolation between input and output is necessary (isolation voltage ≤ 1500VDC);
- 3. Where do not has high requirement of line regulation and the ripple & noise of the output voltage;
- 4. Typical application; digit circuit condition; normal low-frequency artificial circuit condition; relay drive circuit and data switching circuit condition, etc.

Selection G	uide					
		Input Voltage (VDC)	Output		Efficiency	Max. Capacitive
Certification	Part No.	Nominal (Range)	Output Voltage (VDC)	Output Current (mA) (Max./Min.)	(%, Min./Typ.) @ Full Load	Load (µF)
	B0303S-W2R2	3.3	3.3	76/7	68/74	
	B0305S-W2R2	(2.97-3.63)	5	50/5	69/75	
	B0503S-W2R2	5 (4.5-5.5)	3.3	76/7	68/74	
	B0505S-W2R2		5	50/5	70/76	
UL/CE/CB	B0512S-W2R2		12	21/2	71/77	220
OL/CL/CB	B1205S-W2R2	12 (10.8-13.2)	5	50/5	60/66	
	B1505S-W2R2	15 (13.5-16.5)	5	50/5	60/66	
	B2405S-W2R2	24	5	50/5	63/69	
	B2409S-W2R2	(21.6-26.4)	9	28/2	60/66	

Input Specifications						
ltem	Operating Conditions	Min.	Тур.	Max.	Unit	
	3.3VDC input		103/20	/40		
	5VDC input		66/15	/30	mA	
Input Current (full load / no-load)	12VDC input		27/10	/20		
(ruii load / rio-load)	15VDC input		25/5	/15		
	24VDC input		15/4	/10		
Deficient of Displa Comment*	3.3V/5V input	-	20		mA	
Reflected Ripple Current*	12V/15V/24V input	-	5			
	3.3VDC input	-0.7		5		
	5VDC input	-0.7		9	VDC	
Surge Voltage (1sec. max.)	12VDC input	-0.7		18		
	15VDC input	-0.7		21		
	24VDC input	-0.7		30		
Input Filter			Filter c	apacitor		
Hot Plug		Unavailable				

**MORNSUN®** 

MORNSUN GUANGZHOU SCIENCE & TECHNOLOGY CO.,LTD.

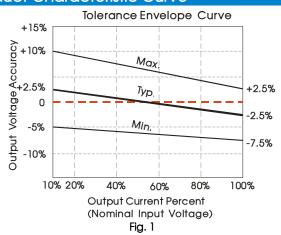
ltem	Operating Condition	ons	Min.	Тур.	Max.	Unit
Output Voltage Accuracy			See to	See tolerance envelope curve (Fig. 1)		
Line De auderlien	Input voltage	3.3VDC output		_	±1.5	
Line Regulation	change: ±1%	Other output			±1.2	
Lowel Downlastics	10%-100% load	3.3VDC output		7	15	%
Load Regulation		Other output		5	10	
Ripple & Noise* 20MHz bandwidth				25	75	mVp-p
Temperature Coefficient	100% load			±0.02		%/℃
Short Circuit Protection			Continuous,	self-recovery		

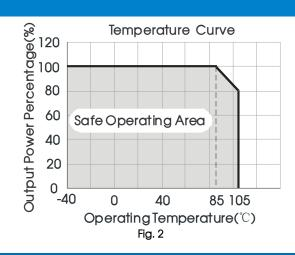
General Specifications					
Item	Operating Conditions	Min.	Тур.	Max.	Unit
Insulation Voltage	Input-output, with the test time of 1 minute and the leak current lower than 1mA	1500			VDC
Insulation Resistance	Input-output, isolation voltage 500VDC	1000			ΜΩ
Isolation Capacitance	Input-output, 100KHz/0.1V		20	-	рF
Operating Temperature	Derating when operating temperature up to $85^\circ\!\!\!\!^\circ$ , (see Fig. 2)	-40		105	
Storage Temperature		-55		125	$^{\circ}$
Casing Temperature Rise	Ta=25℃		5		
Pin Welding Resistance Temperature	Welding spot is 1.5mm away from the casing, 10 seconds			300	
Storage Humidity	Non-condensing			95	%RH
Switching Frequency	100% load, nominal input voltage	50		500	KHz
MTBF	MIL-HDBK-217F@25℃	3500			K hours

Physical Specifications				
Casing Material	Black flame-retardant and heat-resistant plastic (UL94 V-0)			
Dimensions	11.60*6.00*10.16 mm			
Weight	1.2g(Typ.)			
Cooling Method	Free air convection			

EMC Specifications				
EMI	CE	CISPR32/EN55032 CLASS B (see Fig. 4 for recommended circuit)		
EIVII	RE	CISPR32/EN55032 CLASS B (see Fig. 4 for recommended circuit)		
EMS	ESD	IEC/EN61000-4-2 Contact ±8KV perf. Criteria B		

### Product Characteristic Curve

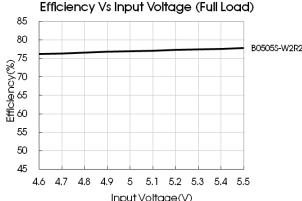


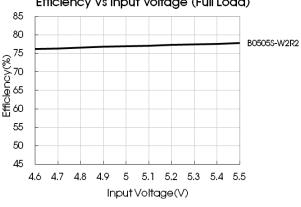


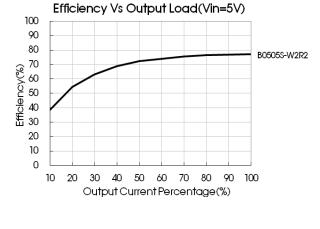
**MORNSUN®** 

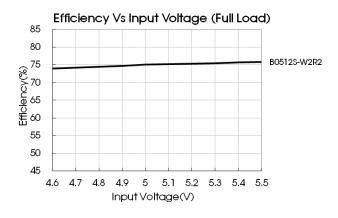
MORNSUN GUANGZHOU SCIENCE & TECHNOLOGY CO.,LTD.

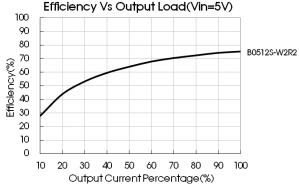








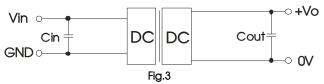




#### **Design Reference**

#### 1. Typical application circuit

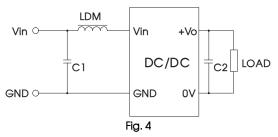
If it is required to further reduce input and output ripple, a filter capacitor may be connected to the input and output terminals, see Fig.3. Moreover, choosing a suitable filter capacitor is very important, start-up problems may be caused if the capacitance is too large. Under the condition of safe and reliable operation, the recommended capacitive load values are shown in Table 1.



Recommended capacitive load value table (Table 1)

Vin(VDC)	Cin(µF)	Vo (VDC)	Cout(µF)
3.3/5	4.7	3.3/5	10
12/15	2.2	9	4.7
24	1	12	2.2

#### 2. EMC typical recommended circuit (CLASS B)



Input vo	oltage (VDC)	3.3/5/12/15/24
	C1	4.7µF /50V
EMI	C2	Refer to the Cout in Fig.3
	LDM	6.8µH

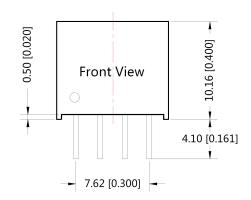
#### 3. Output load requirements

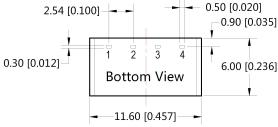
In order to ensure the converter can work reliably with high efficiency, the minimum load should not less than 10% rated load when it is used. If the needed power is indeed small, please parallel a resistor on the output side (The sum of the efficient power and resistor consumption power is not less than 10%).

4. For more information please find DC-DC converter application notes on www.mornsun-power.com



#### **Dimensions and Recommended Layout**

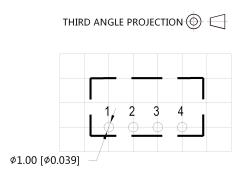




Note:

Unit:mm[inch]

Pin section tolerances : $\pm 0.10[\pm 0.004]$ General tolerances: $\pm 0.25[\pm 0.010]$ 



Note: Grid 2.54\*2.54mm

Pin-Out			
Pin	Function		
1	GND		
2	Vin		
3	0V		
4	+Vo		

#### Notes:

- Packing information please refer to Product Packing Information which can be downloaded from <u>www.mornsun-power.com</u>. Packing bag number: 58200003;
- 2. If the product is not operated within the required load range, the product performance cannot be guaranteed to comply with all parameters in the datasheet;
- 3. The maximum capacitive load offered were tested at input voltage range and full load;
- 4. Unless otherwise specified, parameters in this datasheet were measured under the conditions of Ta=25°C, humidity<75%RH with nominal input voltage and rated output load;
- 5. All index testing methods in this datasheet are based on our Company's corporate standards;
- 6. We can provide product customization service, please contact our technicians directly for specific information;
- 7. Specifications are subject to change without prior notice.

## MORNSUN Guangzhou Science & Technology Co., Ltd.

Address: No. 5, Kehui St. 1, Kehui Development Center, Science Ave., Guangzhou Science City, Luogang District, Guangzhou, P. R. China Tel: 86-20-38601850-8801 Fax: 86-20-38601272 E-mail: info@mornsun.cn

**MORNSUN**<sup>®</sup>

MORNSUN GUANGZHOU SCIENCE & TECHNOLOGY CO.,LTD.