# **MORNSUN®**

Single high-speed CANFD isolated transceiver module in compact DIP8 size package







## **FEATURES**

- Two-port isolation test voltage(2.5kVDC)
- High baud rate of up to 5 Mbps
- Operating ambient temperature range:  $-40^{\circ}$  to  $+105^{\circ}$
- Complies with ISO 11898-5 physical layer standard
- Bus timeout protection
- Applicable to 24V or 12V systems
- Compact size, standard DIP8 package
- EN60950 approval

TD301MCANFD / TD501MCANFD series are single-channel high-speed small-volume CANFD (flexible data rate) isolated transceiver modules with an upgraded version of CAN. The main feature of the isolated CAN transceiver is to further enhance its data transmission performance that successfully achieves a data transfer rate of up to 5Mbit/s. Its ultra-small package allows the products to be more easily embedded into the user equipment in order to achieve fully functional CAN bus network connectivity.

Selection Guide						
Certification	Part No.	Power Supply Input (VDC)	Static Current (mA)	Maximum Operating Current (mA))	Maximum Bus Voltage (VDC)	Number of Nodes
CE	TD301MCANFD	3.3	30	60	±58	110
CE	TD501MCANFD	5	26	60	±58	110

Absolute Limits						
Item	Operating Conditions	Min.	Тур.	Max.	Unit	
+0\/-H(1)	3.3V series	-0.7		5	VDC	
Input Surge Voltage (1sec.max.)	5.0V series	-0.7		7		
Pin Soldering Resistance Temperature	Soldering spot is 1.5mm away from the case, 10 seconds max.	_		300	$^{\circ}$	

3.3V series la	3.3V series Input Specifications					
Item		Symbol	Min.	Тур.	Max.	Unit
Power Supply Inp	ut Voltage	VCC	3.15	3.3	3.45	
TXD Logic Level	High-level	ViH	2		3.6	VDC
	Low-level	VIL	0		0.8	
DVD Logic Lovel	High-level	Vон	VCC-0.4	3.1	_	
RXD Logic Level	Low-level	Vol	-	0.2	0.4	
TXD Drive Current		lτ	2		_	A
RXD Output Current		IR		-	10	mA
Serial Interface		Standard CANFD contr	Standard CANFD controller interface for +3.3V			

5.0V series In	put Specifico	ations				
Item		Symbol	Min.	Тур.	Max.	Unit
Power Supply Inpu	t Voltage	VCC	4.75	5	5.25	
TVD Logic Lovel	High-level	Vih	2		5.5	
TXD Logic Level	Low-level	VIL	0		0.8	VDC
DVD I I I I I I I I	High-level	Vон	VCC-0.4	4.8	_	
RXD Logic Level	Low-level	Vol	_	0.2	0.4	
TXD Drive Current		lτ	2		_	<b></b> ∧
RXD Output Current		I <sub>R</sub>	_		10	mA
Serial Interface		Standard CANFD controller interf	Standard CANFD controller interface for both +3.3V and +5.0V.			

**MORNSUN®** 



Transmission Specifications						
Item		Symbol	Min.	Тур.	Max.	Unit
Baud Rate		fыт	40	1000	5000	kbps
	TXD Transmitter Delay	tτ		55	115	
Data Delay	RXD Receiver Delay	t₁R		65	135	ns
	Cycle Delay	†PRO (TXD-RXD)		100	250	
Dominant Timeout		Tto (dom)TXD		1.25	_	ms

Output Specifications						
Item		Symbol	Min.	Тур.	Max.	Unit
Dominant Level	CANH	V(OD)CANFDH	2.75	3.5	4.5	
(Logic 0)	CANL	V(OD)CANFDL	0.5	1.5	2.25	
Recessive Level	CANH	V(OR)CANFDH	2	2.5	3	
(Logic 1)	CANL	V(OR)CANFDL	2	2.5	3	VDC
Difference Level	Dominant Level (Logic 0)	Vdiff(d)	1.5	2	3	VDC
Dillerence Level	Recessive Level (Logic 1)	Vdiff(r)	-0.05	0	0.05	
Bus Pin Maximum	Withstand Voltage	Vx	-58		+58	
Bus Transient Volta	ge	V <sub>trt</sub> , meets ISO7637-3 standard	-150		+100	
Bus Pin Leakage Current		(VCC=0V, Vcanfdh/l=5V)	-5		5	uA
Load Resistance Differential		RL	-	60		Ω
Input Impedance Differential		Rdiff	10	-	100	kΩ
CAN Bus Interface	•	Meets ISO/DIS 11898 standard Twisted-pair output				

General Specifications		
Item	Operating Conditions	Value
Isolation Test	Electric strength test for 1 min., leakage current <1mA	2.5kVDC
Insulation Resistance	At 500VDC	<b>100M</b> Ω
Operating Temperature		-40°C to +105°C
Transportation and Storage Temperature		-50°C to +125°C
Operating Humidity	Non-condensing	10% - 90%
Case Temperature Rise	Ta=25°C , Free air convection	<b>25</b> ℃
Safety Standard		EN62368
Safety Certification		EN62368
Safety Class		CLASS III
Application Environment		The presence of dust, severe vibration, shock and corrosive gas may cause damage to the product

Mechanical Specifications		
Case Material	Black flame-retardant heat-proof plastic (UL94 V-0)	
Dimensions	12.70 x 10.16 x 7.70 mm	
Weight	2g(Typ.)	
Cooling Method	Free air convection	

Electromo	Electromagnetic Compatibility (EMC)				
	ESD	IEC/EN 61000-4-2	Contact ±4kV/Air ±8kV (without external components, signal port)	Perf. Criteria A	
	RS	IEC/EN 61000-4-3	10V/m (without external components)	Perf. Criteria A	
Immunity	EFT	IEC/EN 61000-4-4	±2kV (without external components, signal port)	Perf. Criteria B	
	Surge	IEC/EN 61000-4-5	±2kV (line to ground)(without external components, signal port)	Perf. Criteria A	
	CS	IEC/EN 61000-4-6	3Vr.m.s (without external components)	Perf. Criteria A	

**MORNSUN®** 

MORNSUN GUANGZHOU SCIENCE & TECHNOLOGY CO.,LTD.



## **Application Precautions**

- 1. Carefully read and follow the instructions before use; contact our technical support if you have any question;
- 2. Do not use the product in hazardous areas;
- 3. Use only DC power supply source for this product. 220V AC power supply is prohibited;
- 4. It is strictly forbidden to disassemble the product privately in order to avoid product failure or malfunction.
- 5. Hot-swap is not supported.

#### After-sales service

- Factory inspection and quality control are strictly enforced before shipping any product; please contact your local representative or our technical support if you experience any abnormal operation or possible failure of the module;
- 2. The products have a 3-year warranty period, from the date of shipment. The product will be repaired or exchanged free of charge within the warranty period for any quality problem that occurs under normal use.

#### Applied circuit

Refer to the CAN Industrial Bus Interface Isolating Module Application Manual.

## Design Reference

## 1. Typical application circuit

#### TD5(3)01MCANFD

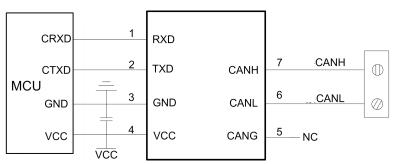


Fig. 1

#### 2. Recommended port protection circuit

#### TD5(3)01MCANFD R1 RXD CRXC 2 TXD **CANH** GDT MCU **GND GND** CANL D3 R2 VCC VCC **CANG** VCC C1 EARTH

Fig.2

Note: Ground shield of twisted wire pair reliably. Recommended components and values:

	Component	Recommended part, value	Component	Recommended part, value
ľ	R3	1MΩ, 1206	R1, R2	2.7 Ω /2W
	C1	1nF, 2kV	D1, D2	1N4007
	Tl	ACM2520-301-2P	D3	SMBJ15CA
	CDI	B3D090I		

When the module is used in applications with harsh environment, it can be susceptible to large energy like lightning strike, etc. in which case, it is essential to add an adequate protection circuit to the CANFD signal ports to protect the system from failure and maintain a reliable bus communication. Figure 4 provides a recommended protection circuit design for high-energy lightning surges, with a degree of protection related to the selected protection device. Parameter description lists a set of recommended circuit parameters, which can be adjusted according to the actual application situation. Also, when using the shielded cable, the reliable single-point grounding of the shield must be achieved.

Note: The recommended components and values is a general guideline only and must be verified for the actual user's application. We recommended using PTC's for R1 and R2 and to use fast recovery diodes for D1 and D2.

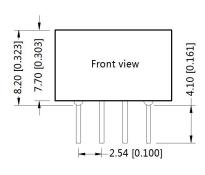
**MORNSUN®** 

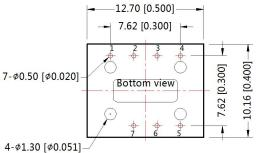
MORNSUN GUANGZHOU SCIENCE & TECHNOLOGY CO.,LTD.



## 3. For additional information, please refer to our application note on www.mornsun-power.com

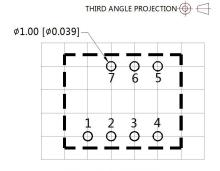
## **Dimensions and Recommended Layout**





Note: Unit: mm[inch]

Pin section tolerances:  $\pm 0.10[\pm 0.004]$ General tolerances:  $\pm 0.25[\pm 0.010]$ 



Note:Grid 2.54\*2.54mm

	Pin-Out				
Pin	Designation	Function			
1	RXD	Receiving Pin			
2	TXD	Send Pin			
3	GND	GND			
4	VCC	Input Power+			
5	CANG	Isolation Power Output CANG			
6	CANL	CANL Pin			
7	CANH	CANH Pin			

#### Notes:

- 1. For additional information on Product Packaging please refer to www.mornsun-power.com. The Packaging bag number: 58200011;
- 2. Unless otherwise specified, parameters in this datasheet were measured under the conditions of Ta=25°C, humidity<75%RH with nominal input voltage and rated output load;
- 3. All index testing methods in this datasheet are based on company corporate standards;
- 4. The above are the performance indicators of the product models listed in this datasheet. Some indicators of non-standard models will exceed the above requirements. For details, please contact our technical staff;
- 5. We can provide product customization service, please contact our technicians directly for specific information;
- Products are related to laws and regulations: see "Features" and "EMC";
- 7. Our products shall be classified according to ISO14001 and related environmental laws and regulations, and shall be handled by qualified units.

## MORNSUN Guangzhou Science & Technology Co., Ltd.

Address: No. 5, Kehui St. 1, Kehui Development Center, Science Ave., Guangzhou Science City, Luogang District, Guangzhou, P. R. China Tel: 86-20-38601850 Fax: 86-20-38601272 E-mail: info@mornsun.cn

**MORNSUN®** 

MORNSUN GUANGZHOU SCIENCE & TECHNOLOGY CO.,LTD.