

single high speed RS485 isolation transceiver module (with distribution)



FEATURES

- I Two-terminal isolation (input and output are mutually isolated)
- Integrated Isolated DC/DC converter
- Bus protection
- I Isolation voltage: 2.5KVDC
- Operating temperature range:-40℃~+105℃
- Baud rate 115200bps
- Connect up to 32 nodes on one bus
- Isolation power output +5V

TD1211D485H/TD2411D485H series are transceiver isolation module with integrated duplex power isolation, electrical isolation, and RS485 interface bus protector; Products can be easily embedded in the user equipment, achieve function of RS485 network connection. The isolation RS485 circuits of using a piece of power isolation module, three light couplings and RS-485 transceivers and device are only need to adopt a RS485 isolation module now. Simplify the customers on the isolation requirements of the design.

Selection Guide				
Part No.	Power Supply input (VDC)			
TD1211D485H	11.4~12.6			
TD2411D485H	22.8~25.2			

Input Specifications				
Item	tem Operating Conditions		itions	Value
Ct-ti-		12V power supply		≤25mA
Input Power Supply	Static current	24V power suppl	у	≤18mA
	Council occurrent	Isolation power without load	12V power supply	≤40mA
	Send current		24V power supply	≤25mA
	Carialintanta			TD1211D485H compatible with + 5 V UART interface
Input	nput Serial interface Pin current			TD2411D485H compatible with + 5 V UART interface
				I _{TXD} ≤2mA;I _{RXD} ≤2 mA;I _{CON} ≤5mA

Bus Interface				
Item		Operating Conditions	Value	
	Isolation power output	Output voltage	4.75V~5.8V	
Output		Output power	≤0.4W	
RS485 bus interface			Standard interface RS485 ,pull-up and pull-down resistor, whose value is 4.7K,have been set to A/B line.	

Transmission Specifications							
Item		Operating Conditions	Value				
Data Rate			115200bps (max.)				
Transceiver S	witching Delay		The delay time from the receiving data switch to the send da 30 µs(min.), 100 µs(max.).		ne send data :		
The Number	of Nodes		Connect up to 32 nodes on one bus				
Transceiver c	ontrol		Contrary to	to common RS485 transceiver control level		el	
			Control	Input		Output	
T., .41. T., 1.1.			CON	TXD	Α	В	Line state
Truth Table Sending	Sending Status		0	1	1	0	Normal
			0	0	0	1	Normal

MORNSUN®

MORNSUN GUANGZHOU SCIENCE & TECHNOLOGY CO.,LTD.



	ruth Table Receiving Status	Control	Input	Output
Truth Toblo		CON	A-B	RXD
iruin lable		1	≥0.2V	1
		1	≤-0.2V	0

General Specifications		
Item	Operating Conditions	Value
Electric Isolation		Two-terminal isolation (input and output are mutually isolated)
Degree of Isolation	testing for 1 minute, leakage current <5mA, humidity <95%	2.5KVDC
Operating Temperature		-40°C ~+85°C
Transportation and Storage Temperature		-50°C∼+105°C
Operating Humidity		10%~90%
Max. Operating Temperature for casing	Ta=25℃	25℃ (Typ.)
Application Environment		The presence of dust, fierce vibration, impulsion and corrosive gas may cause damage to the product

Physical Specifications	
Casing Material	WH8100-F
Package	DIP10
Dimensions	19.90*16.90*7.05 mm
Weight	4.0g(Typ.)
Cooling Method	Free air convection

EMC	C Specifications				
EMI	Conducted Disturbance	CISPR22/EN55022	CLASS A (see 2-2) for recommended circuit)		
EIVII	Radiated Emission	CISPR22/EN55022 CLASS A (see 2-② for recommended circuit)			
	Electrostatic Discharge	IEC/EN61000-4-2	Contact ±4KV		perf. Criteria B
	EFT EMS	IEC/EN61000-4-4	Power supply port ±2KV	(see 2-1) for recommended circuit)	perf. Criteria B
		IEC/EN61000-4-4	Signal port ±1KV	(see 2-3) for recommended circuit)	perf. Criteria B
		Signal por	Power supply port ±1KV	(see 2-1) for recommended circuit)	perf. Criteria B
EMS			Signal port ±0.25KV/±0.5KV	(see 2-3) for recommended circuit)	perf. Criteria B
	Curao Immunity		Signal port ±0.5KV/±1KV	(see 2-3) for recommended circuit)	perf. Criteria B
	surge immunity	Surge Immunity IEC/EN61000-4-5 Si	Signal port ±1KV/±2KV	(see 2-3) for recommended circuit)	perf. Criteria B
		Signa	Signal port ±2KV/±4KV	(see 2-3) for recommended circuit)	perf. Criteria B
			Signal port ±4KV/±6KV	(see 2-3) for recommended circuit)	perf. Criteria B

Application Precautions

- 1. Please read the technical manual carefully before use; contact our technical support if you have any problem.
- 2. Do not use the product in hazardous areas.
- 3. Use DC power supply for the product and 220V AC power supply is prohibited.
- 4. Do not dismount and assemble the product without permission to avoid failure or malfunction of equipment.

After-sales service

- 1. Ex-factory inspection and quality control have been strictly conducted for the product; if there occurs abnormal operation or possibility of failure of internal module, please contact the local representative or our technical support.
- 2. The warranty period for the product is 3 years as calculated from the date of delivery. If any quality problem occurs under normal use within the warranty period, the product can be repaired or changed for free.

Applied circuit

See Application Notes for Isolated Transmitter for details.

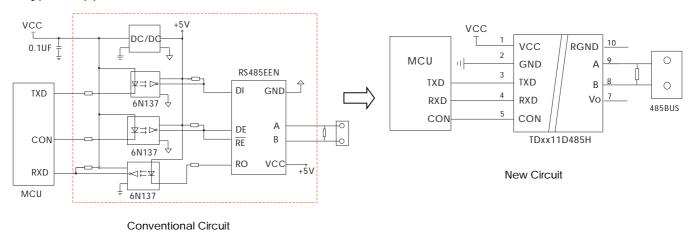
MORNSUN®

MORNSUN GUANGZHOU SCIENCE & TECHNOLOGY CO.,LTD.



Design Reference

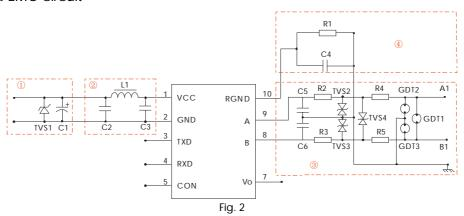
1. Typical application



Conventional Official

Fig. 1

2. Recommended EMC circuit



Recommended external circuit parameters:

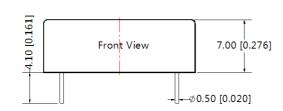
Model	TD1211D485H / TD2411D485H				
Model	±0.25KV/±0.5KV	±0.5KV/±1KV	±1KV/±2KV	±2KV/±4KV	±4KV/±6KV
C1	220uF/10V(Electrolytic capacitor)		220uF/10)V(Electrolytic cap	acitor)
TVS1	!	SMCJ5.0A (TD1211	D485H) / SMCJ6.5	A(TD2411D485H)	
C2/C3	1uF/	50V		1uF/50V	
L1	10μH			10µH	
C5/C6	100pF	/100V	100pF/100V		
C4	1nF/	2KV	1nF/2KV		
R1	1M	ΙΩ	1ΜΩ		
TVS2/TVS3/TVS4	SMBJ*	I5CA	SMBJ15CA		
R4/R5			10Ω/2W(Wire- wound resistor)	10Ω/2W(Wire- wound resistor)	10Ω/2W(Wir -wound resistor)
R2/R3	10Ω/1W(Wire- wound resistor)	10Ω/2W(Wire- wound resistor)			
GDT1/GDT2/GDT3			G30-A90X	S30-A90X	S50-A90X

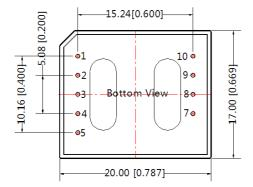
Notes:

- ① GDT1, GDT2 and GDT3 be used instead of a three terminal gas discharge tube. Such as GDT1, GDT2 and GDT3 three two-terminal device available gas discharge tube instead of a three-terminal at "± 4KV / ± 6KV" hierarchy, as B3D090L-C.
- 2 It is not needed the component when parameter with the symbol of "--".
- 3. For more information please find the application notes on www.mornsun-power.com



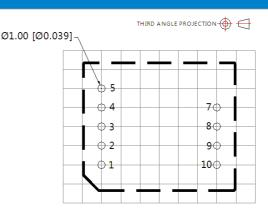
Dimensions and Recommended Layout





Note: Unit:mm[inch]

Pin diameter tolerances : $\pm 0.10[\pm 0.004]$ General tolerances: $\pm 0.25[\pm 0.010]$



Note: Grid 2.54*2.54mm

	Pin-Out				
Pin	Designation	Function			
1	VCC	Input Power			
2	GND	GND			
3	TXD	TD_D485H Send Pin			
4	RXD	TD_D485H Receiving Pin			
5	CON	Send&Receiving Control Pin			
7	Vo	Isolation Power Output +5V			
8	В	TD_D485H B Pin			
9	Α	TD_D485H A Pin			
10	RGND	Isolation Power Output RGND			

Notes:

- 1. Packing Information please refer to 'Product Packing Information'. Packing bag number: 58040012;
- 2. Unless otherwise specified, data in this datasheet should be tested under the conditions of Ta=25°C, humidity<75% when inputting nominal voltage and outputting rated load;
- All index testing methods in this datasheet are based on our Company's corporate standards;
- 4. The performance indexes of the product models listed in this datasheet are as above, but some indexes of non-standard model products will exceed the above-mentioned requirements, and please directly contact our technician for specific information;
- 5. We can provide product customization service;
- 6. Specifications of this product are subject to changes without prior notice.

Mornsun Guangzhou Science & Technology Co., Ltd.

Address: No. 5, Kehui St. 1, Kehui Development Center, Science Ave., Guangzhou Science City, Luogang District, Guangzhou, P. R. China Tel: 86-20-38601850-8801 Fax: 86-20-38601272 E-mail: info@mornsun.cn

MORNSUN®

MORNSUN GUANGZHOU SCIENCE & TECHNOLOGY CO.,LTD.