

TABLE 2			
POS.	"A"		
-35 AND ABOVE (ODD)	{(No OF POS x .050 [1.27]) / 2}2895 [7.353]		
EVEN ABOVE -34	{(No OF POS x .050 [1.27]) / 2}3145 [7.989]		
ODD ABOVE -19	{(No OF POS x .050 [1.27]) / 2}1895 [4.813]		
EVEN ABOVE -18	{(No OF POS x .050 [1.27]) / 2}2145 [5.448]		
-07	.065 [1.65] OVERHANG		
-10	.086 [2.18]		
-11	.136 [3.45]		
-12	.186 [4.72]		
-13	.236 [5.99]		
-14	.286 [7.26]		
-15	.086 2.18]		
-16	.136 [3.45]		
-17	.186 [4.72]		
-18	.236 [5.99]		
-19	.286 [7.26]		

LEAD STYLE	PACKAGING TUBE	PLUG
-X1-X, -X3-X (NO PAD)	PT-1-24-15-09	TP-24-02
-X1-X-P (W/ P&P PAD)	PT-1-24-02-17	TP-09
-X2-X (NO P&P PAD)	PT-1-24-14-09	TP-24-02
-X2-X-P, -X3-X-P (W/ P&P	PT-1-24-13-09	TP-24
PAD)	P 1-1-24-13-09	18-24
-X1-K	PT-1-24-13-09	TP-24
-X2-K	PT-1-24-14-09	TP-24-02

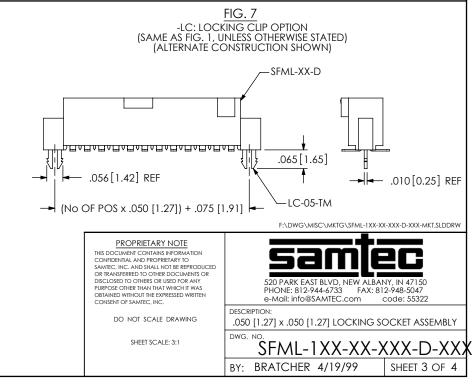
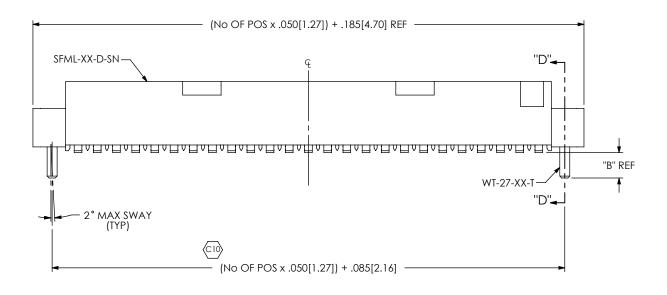


FIG. 8 -SNX: SOLDER NAIL OPTION (SHOWN: SFML-125-02-XXX-D-SN (SAME AS FIG. 1, UNLESS OTHERWISE STATED) (ONLY AVAILABLE ON -X2 LEAD STYLES)



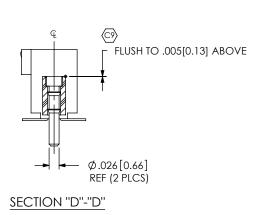


TABLE 3			
OPTION	"B"		
-SN	.066[1.68]		
SN2	.101[1.80]		

PROPRIETARY NOTE

THIS DOCUMENT CONTAINS INFORMATION CONFIDENTIAL AND PROPRIETARY TO
SAMTEC, INC. AND SHALL NOT BE REPRODUCED
OR TRANSFERRED TO OTHER DOCUMENTS OR DISCLOSED TO OTHERS OR USED FOR ANY PURPOSE OTHER THAN THAT WHICH IT WAS OBTAINED WITHOUT THE EXPRESSED WRITTEN CONSENT OF SAMTEC, INC.

DO NOT SCALE DRAWING

SHEET SCALE: 4:1



520 PARK EAST BLVD, NEW ALBANY, IN 47150 PHONE: 812-944-6733 FAX: 812-948-5047 e-Mail: info@SAMTEC.com code: 55322

.050 [1.27] x .050 [1.27] LOCKING SOCKET ASSEMBLY

SFML-1XX-XX-XXX-D-XXX BY: BRATCHER 4/19/99

F:\DWG\MISC\MKTG\SFML-1XX-XXX-D-XXX-MKT.SLDDRW

SHEET 4 OF 4