Ultra Precision Current Sensing Chip Resistor

Features:

- High power metal alloy current sense resistor High temperature performance up to 225°C; for operation up to 275°C, contact factory
- Excellent frequency response
- Low thermal EMF $(<1\mu V/C)$
- Proprietary processing technique produces extremely low resistance values
- Qualified to AEC-Q200
- RoHS compliant/lead-free and halogen free

Type / Code	Maximum Power	Maximum Rating	Maximum Overload	TCR (ppm/⁰C)	Ohmic Range (Ω) and Tolerance		
y1 · · · · · · · ·	Rating (Watts)	Current (A)	Current (A)	- ur · · · ·	0.5%	1%, 2%, 5%	
CSS0603	0.33	8.1	16.2	±50 ppm/⁰C	-	0.005, 0.01, 0.015	
CSS0805	0.5	12.9	25.8	±50 ppm/⁰C	-	0.005, 0.01, 0.015	
CSS1206	1	31.62	63.25	±50 ppm/ºC ±25 ppm/ºC ±15 ppm/ºC	- 0.007 - 0.015 0.016 - 0.05	0.001 - 0.004 0.005 ⁻ 0.015 0.016 - 0.05	
CSS2010	1	31.62	63.25	±50 ppm/ºC ±25 ppm/ºC ±15 ppm/ºC	- - 0.007 - 0.1	0.001 - 0.003 0.004 - 0.006 0.007 - 0.1	
CSS2512	2	63.25	141.42	±50 ppm/ºC ±25 ppm/ºC ±15 ppm/ºC	- - 0.007 - 0.075	0.0005 - 0.003 0.004 - 0.006 0.007 - 0.075	
CSSH2512	3	77.46	134.16	±50 ppm/ºC ±25 ppm/ºC	- 0.007 - 0.01	0.0005 - 0.0025 0.003 - 0.01	
CSS2725	4	126.49	252.95	±50 ppm/⁰C	-	0.00025 - 0.003	
CSS2728	3	27.39	47.43	±25 ppm/ºC ±15 ppm/ºC	0.004 - 0.007 0.008 - 0.1	0.004 - 0.007 0.008 - 0.1	
CSSH2728	4	31.62	63.25	±25 ppm/ºC ±15 ppm/ºC	0.004 - 0.007 0.008 - 0.05	0.004 - 0.007 0.008 - 0.05	
CSS4527	5	100	173	±50 ppm/ºC	0.007 - 0.12	0.0005 - 0.12	

Please refer to the High Power Resistor Application Note (page 4) for more information on designing and implementing high power resistor types.



Stackpole Electronics, Inc. Resistive Product Solutions

Ultra Precision Current Sensing Chip Resistor

Stackpole Electronics, Inc. Resistive Product Solutions

H										
Type/Code	Maximum Power Rating (Watts)	Resistance Range (Ω)	L	W	Н	а	b	Unit		
CSS0603	0.33	0.005, 0.01, 0.015	0.063 ± 0.008 1.60 ± 0.20	0.031 ± 0.008 0.80 ± 0.20	0.012 ± 0.004 0.30 ± 0.10	0.012 ± 0.006 0.30 ± 0.15	0.012 ± 0.006 0.30 ± 0.15	inches mm		
CSS0805	0.5	0.005, 0.01, 0.015	0.080 ± 0.008 2.03 ± 0.20	0.050 ± 0.008 1.27 ± 0.20	0.012 ± 0.004 0.30 ± 0.10	0.014 ± 0.008 0.35 ± 0.20	0.014 ± 0.008 0.35 ± 0.20	inches mm		
CSS1206	1	0.001 - 0.05	0.126 ± 0.010 3.20 ± 0.25	0.063 ± 0.010 1.60 ± 0.25	0.025 ± 0.010 0.65 ± 0.25	0.020 ± 0.010 0.51 ± 0.25	0.020 ± 0.010 0.51 ± 0.25	inches mm		
CSS2010		0.001 - 0.003	0.200 ± 0.010 5.08 ± 0.25	0.100 ± 0.010 2.54 ± 0.25	0.031 ± 0.010 0.79 ± 0.25	0.051 ± 0.010 1.30 ± 0.25	0.051 ± 0.010 1.30 ± 0.25	inches mm		
	1	0.0031 - 0.1	0.200 ± 0.010 5.08 ± 0.25	0.100 ± 0.010 2.54 ± 0.25	0.025 ± 0.010 0.65 ± 0.25	0.031 ± 0.010 0.79 ± 0.25	0.031 ± 0.010 0.79 ± 0.25	inches mm		
CSS2512		0.0005 - 0.004	0.246 ± 0.010 6.25 ± 0.25	0.130 ± 0.010 3.30 ± 0.25	0.031 ± 0.010 0.79 ± 0.25	0.074 ± 0.010 1.88 ± 0.25	0.074 ± 0.010 1.88 ± 0.25	inches mm		
	2	0.0041 - 0.075	0.246 ± 0.010 6.25 ± 0.25	0.130 ± 0.010 3.30 ± 0.25	0.025 ± 0.010 0.65 ± 0.25	0.044 ± 0.010 1.12 ± 0.25	0.044 ± 0.010 1.12 ± 0.25	inches mm		
		0.0005	0.246 ± 0.010 6.25 ± 0.25	0.130 ± 0.010 3.30 ± 0.25	0.031 ± 0.010 0.79 ± 0.25	0.074 ± 0.010 1.88 ± 0.25	0.074 ± 0.010 1.88 ± 0.25	inches mm		
CSSH2512	3	0.0006 - 0.0029 0.0041 - 0.01	0.246 ± 0.010 6.25 ± 0.25	0.130 ± 0.010 3.30 ± 0.25	0.031 ± 0.010 0.79 ± 0.25	0.044 ± 0.010 1.12 ± 0.25	0.044 ± 0.010 1.12 ± 0.25	inches mm		
		0.003 - 0.004	0.246 ± 0.010 6.25 ± 0.25	0.130 ± 0.010 3.30 ± 0.25	0.031 ± 0.010 0.79 ± 0.25	0.066 ± 0.010 1.68 ± 0.25	0.066 ± 0.010 1.68 ± 0.25	inches mm		
	4	0.00025, 0.0005	0.268 ± 0.010 6.81 ± 0.25	0.254 ± 0.010 6.45 ± 0.25	0.039 ± 0.010 0.99 ± 0.25	0.085 ± 0.010 2.16 ± 0.25	0.085 ± 0.010 2.16 ± 0.25	inches mm		
CSS2725		0.001	0.268 ± 0.010 6.81 ± 0.25	0.254 ± 0.010 6.45 ± 0.25	0.043 ± 0.010 1.09 ± 0.25	0.085 ± 0.010 2.16 ± 0.25	0.085 ± 0.010 2.16 ± 0.25	inches mm		
		0.0015	0.268 ± 0.010 6.81 ± 0.25	$\begin{array}{r} 0.46 \pm 0.26 \\ 0.254 \pm 0.010 \\ 6.45 \pm 0.25 \end{array}$	0.039 ± 0.010 0.99 ± 0.25	$\begin{array}{r} 0.085 \pm 0.010 \\ 2.16 \pm 0.25 \end{array}$	$\begin{array}{r} 2.16 \pm 0.26 \\ 0.085 \pm 0.010 \\ 2.16 \pm 0.25 \end{array}$	inches mm		
		0.002	0.268 ± 0.010 6.81 ± 0.25	0.254 ± 0.010 6.45 ± 0.25	0.035 ± 0.010 0.89 ± 0.25	0.071 ± 0.010 1.80 ± 0.25	$\begin{array}{r} 2.10 \pm 0.20 \\ 0.071 \pm 0.010 \\ 1.80 \pm 0.25 \end{array}$	inches mm		
			0.0025	$\begin{array}{r} 0.01 \pm 0.23 \\ 0.268 \pm 0.010 \\ 6.81 \pm 0.25 \end{array}$	0.43 ± 0.23 0.254 ± 0.010 6.45 ± 0.25	0.035 ± 0.010 0.89 ± 0.25	0.065 ± 0.010 1.65 ± 0.25	0.065 ± 0.010 1.65 ± 0.25	inches mm	
		0.003	0.268 ± 0.010	0.254 ± 0.010	0.035 ± 0.010	0.051 ± 0.010	0.051 ± 0.010	inches		
CSS2728	3	0.004 - 0.1	6.81 ± 0.25 0.264 ± 0.010 6.71 ± 0.25	6.45 ± 0.25 0.283 ± 0.010 7.10 ± 0.25	0.89 ± 0.25 0.039 ± 0.010 0.99 ± 0.25	1.30 ± 0.25 0.045 ± 0.010 1.14 ± 0.25	1.30 ± 0.25 0.045 ± 0.010 1.14 ± 0.25	mm inches		
CSSH2728	4	0.004 - 0.1	6.71 ± 0.25 0.264 ± 0.010 6.71 ± 0.25	7.19 ± 0.25 0.283 ± 0.010 7.10 ± 0.25	0.99 ± 0.25 0.039 ± 0.010	$\frac{1.14 \pm 0.25}{0.045 \pm 0.010}$	1.14 ± 0.25 0.045 ± 0.010 1.14 ± 0.25	mm inches		
	5 .	0.0005 - 0.005	6.71 ± 0.25 0.450 ± 0.010	7.19 ± 0.25 0.270 ± 0.010	0.99 ± 0.25 0.059 ± 0.010	1.14 ± 0.25 0.038 ± 0.010	1.14 ± 0.25 0.127 ± 0.010	mm inches		
CSS4527		0.0051 - 0.1	$\frac{11.43 \pm 0.25}{0.450 \pm 0.010}$	6.85 ± 0.25 0.270 ± 0.010	1.50 ± 0.25 0.059 ± 0.010 1.50 ± 0.25	$\begin{array}{r} 0.97 \pm 0.25 \\ 0.038 \pm 0.010 \\ 0.07 \pm 0.25 \end{array}$	3.22 ± 0.25 0.071 ± 0.010	mm inches		

Mechanical Specifications

1.82 ± 0.25

mm

6.85 ± 0.25

 1.50 ± 0.25

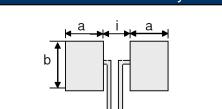
0.97 ± 0.25

11.43 ± 0.25

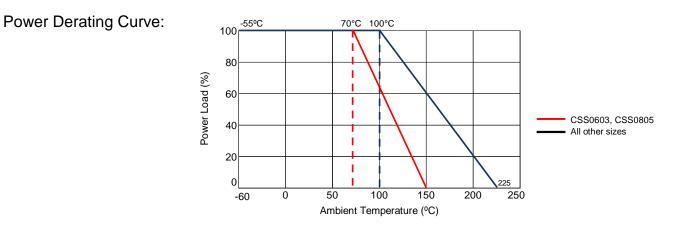
Ultra Precision Current Sensing Chip Resistor

Stackpole Electronics, Inc. Resistive Product Solutions

Recommended Pad Layout



Type/Code	Maximum Power Rating (Watts)	Resistance Range (Ω)	а	b	i	Unit
CSS0603	0.33	0.005, 0.01, 0.015	0.039	0.050	0.020	inches
0330003	0.33		1.00	1.27	0.50	mm
CSS0805	0.5	0.005, 0.01, 0.015	0.071	0.086	0.026	inches
0330003	0.5		1.80	2.18	0.66	mm
CSS1206	1	0.001 - 0.05	0.063	0.086	0.039	inches
0001200	I		1.60	2.18	1.00	mm
		0.001 - 0.003	0.114	0.115	0.048	inches
CSS2010	1	0.001 - 0.003	2.89	2.92	1.22	mm
0332010	I	0.0031 - 0.1	0.090	0.115	0.095	inches
		0.0031 - 0.1	2.29	2.92	2.41	mm
	2	0.0005 - 0.004	0.120	0.145	0.050	inches
CSS2512		0.0003 - 0.004	3.05	3.68	1.27	mm
0002012		0.0041 - 0.075	0.083	0.145	0.125	inches
			2.11	3.68	3.18	mm
	3	0.0005	0.120	0.145	0.050	inches
			3.05	3.68	1.27	mm
CSSH2512		0.0006 - 0.0029	0.086	0.145	0.118	inches
00012012		0.0041 - 0.01	2.19	3.68	3.00	mm
		0.003 - 0.004	0.110	0.145	0.071	inches
		0.003 - 0.004	2.79	3.68	1.80	mm
CSS2725	4	0.00025 - 0.003	0.125	0.270	0.052	inches
0002125		0.00023 - 0.003	3.18	6.86	1.32	mm
CSS2728	3	0.004 - 0.1	0.108	0.308	0.138	inches
0332720	3		2.75	7.82	3.51	mm
CSSH2728	4	0.004 - 0.1	0.108	0.308	0.138	inches
000112720		0.004 - 0.1	2.75	7.82	3.51	mm
		0.0005 - 0.005	0.189	0.344	0.217	inches
CSS4527	5	0.0003 - 0.005	4.80	8.74	5.51	mm
0334327	5	0.0051 - 0.12	0.134	0.344	0.327	inches
		0.0051 - 0.12	3.40	8.74	8.31	mm



www.seielect.com marketing@seielect.com

Stackpole Electronics, Inc.

Ultra Precision Current Sensing Chip Resistor

Resistive Product Solutions

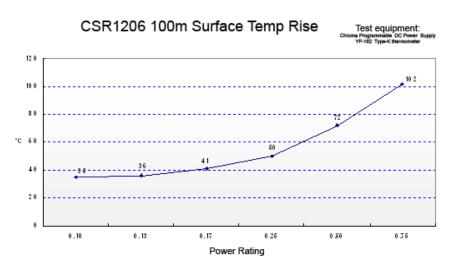
Performance Characteristics						
Test	Test Method	Test Specifications	Test Condition			
Temperature Coefficient of Resistance (TCR)	JIS-C-5201-1 4.8	Per specification (refer to Electrical Specification table)	$TCR (ppm/°C) = \frac{(R2-R1)}{R1 (T2-T1)} X 10^{6}$ R1: resistance of room temperature (T1) R2: resistance of 150°C (T2)			
Short Time Overload (rating power duration = 5 seconds)	JIS-C-5201-1 4.13	(ΔR/R1) ≤ ±0.5%	The number of rated power are as follows: CSS0603-0.33W: 4 times rated power CSS0805-0.5W: 4 times rated power CSS1206-1W: 4 times rated power CSS2010-1W: 4 times rated power CSS2512-2W: 5 times rated power CSSH2512-3W: 3 times rated power CSS2725-4W: 4 times rated power CSSH2728-3W: 3 times rated power			
		$(\Delta R/R1) \le \pm 2\%$	CSS4527-5W: 3 times rated power			
Insulation Resistance	JIS-C-5201-1 4.6	≥10 ⁹ Ω	100±15V DC for 1 minute			
Dielectric Withstanding Voltage	JIS-C-5201-1 4.7	Without break down	Applied 500V AC for 1 minute and limit surge current 50mA (max)			

Operating Temperature Range for sizes 0603 and 0805: -55°C to +150°C. Contact factory for operation at higher temperatures. Operating Temperature Range for all other sizes: -55°C to +225°C. Contact factory for operation at higher temperatures.

High Power Chip Resistors and Thermal Management

Stackpole has developed several surface mount resistor series in addition to our current sense resistors, which have had higher power ratings than standard resistor chips. This has caused some uncertainty and even confusion by users as to how to reliably use these resistors at the higher power ratings in their designs.

The data sheets for the RHC, RMCP, RNCP, CSR, CSRN, CSRF, CSS, and CSSH state that the rated power assumes an ambient temperature of no more than 100°C for the CSS / CSSH series and 70°C for all other high power resistor series. In addition, IPC and UL best practices dictate that the combined temperature on any resistor due to power dissipated and ambient air shall be no more than 105°C. At first glance this wouldn't seem too difficult, however the graph below shows typical heat rise for the CSR ½ 100 milliohm at full rated power. The heat rise for the RMCP and RNCP would be similar. The RHC with its unique materials, design, and processes would have less heat rise and therefore would be easier to implement for any given customer.



Resistive Product Solutions

The 102°C heat rise shown here would indicate there will be additional thermal reduction techniques needed to keep this part under 105°C total hot spot temperature if this part is to be used at 0.75 watts of power. However, this same part at the usual power rating for this size would have a heat rise of around 72°C. This additional heat rise may be dealt with using wider conductor traces, larger solder pads and land patterns under the solder mask, heavier copper in the conductors, via through PCB, air movement, and heat sinks, among many other techniques. Because of the variety of methods customers can use to lower the effective heat rise of the circuit, resistor manufacturers simply specify power ratings with the limitations on ambient air temperature and total hot spot temperatures and leave the details of how to best accomplish this to the design engineers. Design guidelines for products in various market segments can vary widely so it would be unnecessarily constraining for a resistor manufacturer to recommend the use of any of these methods over another.

Note: The final resistance value can be affected by the board layout and assembly process, especially the size of the mounting pads and the amount of solder used. This is especially notable for resistance values $\leq 50m\Omega$. This should be taken into account when designing.

RoHS Compliance

Stackpole Electronics has joined the worldwide effort to reduce the amount of lead in electronic components and to meet the various regulatory requirements now prevalent, such as the European Union's directive regarding "Restrictions on Hazardous Substances" (RoHS 2). As part of this ongoing program, we periodically update this document with the status regarding the availability of our compliant components. All our standard part numbers are compliant to EU Directive 2011/65/EU of the European Parliament.

	RoHS Compliance Status								
Standard Product Series	Description	Package / Termination Type	Standard Series RoHS Compliant	Lead-Free Termination Composition	Lead-Free Mfg. Effective Date (Std Product Series)	Lead-Free Effective Date Code (YY/WW)			
CSS	Ultra Precision Current Sensing Chip Resistor	SMD	YES	100% Matte Sn over Ni	Always	Always			
CSSH	Ultra Precision Current Sensing Chip Resistor (High Power)	SMD	YES	100% Matte Sn over Ni	Always	Always			

"Conflict Metals" Commitment

We at Stackpole Electronics, Inc. are joined with our industry in opposing the use of metals mined in the "conflict region" of the Easter Democratic Republic of the Congo (DRC) in our products. Recognizing that the supply chain for metals used in the electronics industry is very complex, we work closely with our own suppliers to verify to the extent possible that the materials and products we supply do not contain metals sourced from this conflict region. As such, we are in compliance with the requirements of Dodd-Frank Act regarding Conflict Minerals.

Compliance to "REACH"

We certify that all passive components supplied by Stackpole Electronics, Inc. are SVHC (Substances of Very High Concern) free and compliant with the requirements of EU Directive 1907/2006/EC, "The Registration, Evaluation, Authorization and Restriction of Chemicals", otherwise referred to as REACH. Contact us for complete list of REACH Substance Candidate List.

Environmental Policy

It is the policy of Stackpole Electronics, Inc. (SEI) to protect the environment in all localities in which we operate. We continually strive to improve our effect on the environment. We observe all applicable laws and regulations regarding the protection of our environment and all requests related to the environment to which we have agreed. We are committed to the prevention of all forms of pollution.

