Stackpole Electronics, Inc.

Molded Metal Plate Sensing Resistor

Resistive Product Solutions

Features:

- High power metal alloy current sense resistor
- Molded package for superior heat dissipation
- Typical inductance <5nH
- Ideal for power supplies and motor drives
- Package size 2512 is qualified to AEC-Q200
- · RoHS compliant and halogen free



R 9C)	Ohmic Range (Ω) and Tolerance

Electrical Specifications									
Type / Code	Power Rating (Watt)	Maximum Working Voltage	Maximum Current (A)	TCR (ppm/ºC)	Ohmic Range (Ω) and Tolerance				
					1%, 5%				
CSM0603	0.33W	(P*R) 1/2	5.6A	±100 ppm/°C	0.01				
CSM2512	3W	(P*R) 1/2	54.8A	±75 ppm/°C	0.001 - 0.1				
-	•								

Operation Temperature Range: CSM0603 = -55° C ~ $+155^{\circ}$ C; CSM2512 = -55° C ~ $+170^{\circ}$ C

P=Rated Power (W)

R=Resistance Value (Ω)

Mechanical Specifications С Type / Code L W Н d Unit 0.063 ± 0.004 0.031 ± 0.004 0.008 ± 0.004 0.012 ± 0.004 0.012 ± 0.004 inches CSM0603 1.60 ± 0.10 0.80 ± 0.10 0.20 ± 0.10 0.30 ± 0.10 0.30 ± 0.10 mm CSM2512 0.079 ± 0.008 0.252 ± 0.008 0.126 ± 0.008 0.079 ± 0.008 0.028 ± 0.008 inches $(0.001\Omega - 0.004\Omega)$ 6.40 ± 0.20 3.20 ± 0.20 2.00 ± 0.20 0.70 ± 0.20 2.00 ± 0.20 mm

 0.035 ± 0.008

 0.90 ± 0.20

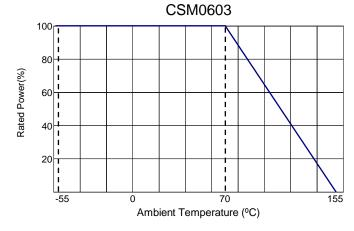
 0.126 ± 0.008

 3.20 ± 0.20

Power Derating Curve:

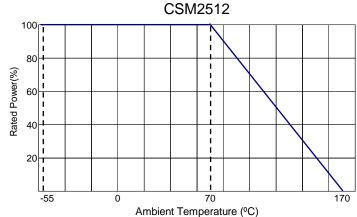
CSM2512

 $(>0.004\Omega - 0.1\Omega)$



 0.252 ± 0.008

 6.40 ± 0.20



 0.028 ± 0.008

 0.70 ± 0.20

 0.035 ± 0.008

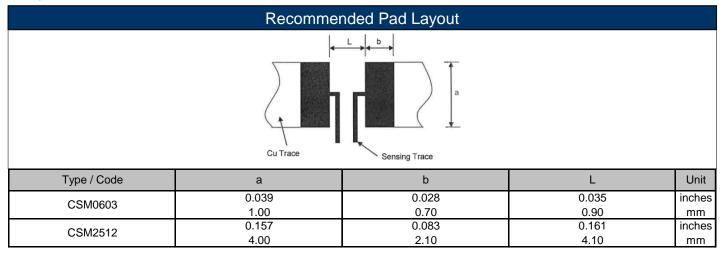
 0.90 ± 0.20

inches

 mm

Performance Characteristics							
Test Items	Test Specifications	Test Condition					
Temperature Coefficient of Resistance	CSM2512 ±75 ppm/°C CSM0603 ±100ppm/°C	+25°C ~ +125°C					
Load Life	±1%	1000 hours at rated power, 70°C, 1.5 hours ON, 0.5 hours OFF					
Short Time Overload	$\pm 0.5\%$ (for 0.04 - 0.1 Ω > rated power x 2.5 for 5 seconds	5 X rated power for 5 seconds					
Moisture No Load	±0.5%	85°C, 85% RH, 1000 hours					
Temperature Cycle	±0.5%	-55°C and +155°C, 300 cycles, 15 minuntes per extreme condition					
Resistance to Soldering Heat	±0.5%	260±5°C for 20±1 seconds					
Solderability	At least 95% of surface area of electrode must be covered with new solder	245±5°C for 2±0.5 seconds					
High Temperature Exposure	±0.5%	170°C for 1000 hours					
Low Temperature Storage	±0.5%	-55°C for 1000 hours					
Substrate Bending	±1%	Bending width 2mm					
Insulation Resistance	> 100MΩ	100V DC for 1 minute					

Storage Conditions: Temperature 5°C ~ 35°C; R.H. 40% ~ 75%.



RoHS Compliance

Stackpole Electronics has joined the worldwide effort to reduce the amount of lead in electronic components and to meet the various regulatory requirements now prevalent, such as the European Union's directive regarding "Restrictions on Hazardous Substances" (RoHS 2). As part of this ongoing program, we periodically update this document with the status regarding the availability of our compliant components. All our standard part numbers are compliant to EU Directive 2011/65/EU of the European Parliament.

RoHS Compliance Status									
Standard Product Series	Description	Package / Termination Type	Standard Series RoHS Compliant	Lead-Free Termination Composition	Lead-Free Mfg. Effective Date (Std Product Series)	Lead-Free Effective Date Code (YY/WW)			
CSM	Molded Metal Plate Sensing Resistor	SMD	YES	100% Matte Sn over Ni	Always	Always			

Resistive Product Solutions

"Conflict Metals" Commitment

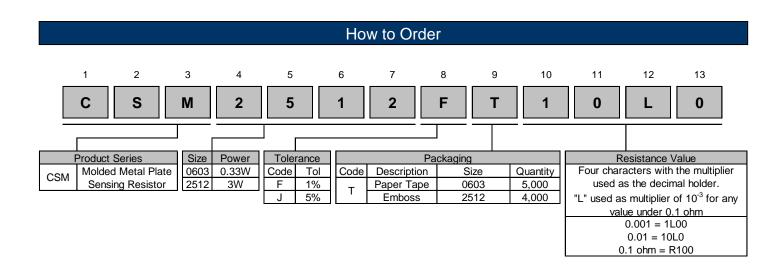
We at Stackpole Electronics, Inc. are joined with our industry in opposing the use of metals mined in the "conflict region" of the Easter Democratic Republic of the Congo (DRC) in our products. Recognizing that the supply chain for metals used in the electronics industry is very complex, we work closely with our own suppliers to verify to the extent possible that the materials and products we supply do not contain metals sourced from this conflict region. As such, we are in compliance with the requirements of Dodd-Frank Act regarding Conflict Minerals.

Compliance to "REACH"

We certify that all passive components supplied by Stackpole Electronics, Inc. are SVHC (Substances of Very High Concern) free and compliant with the requirements of EU Directive 1907/2006/EC, "The Registration, Evaluation, Authorization and Restriction of Chemicals", otherwise referred to as REACH. Contact us for complete list of REACH Substance Candidate List.

Environmental Policy

It is the policy of Stackpole Electronics, Inc. (SEI) to protect the environment in all localities in which we operate. We continually strive to improve our effect on the environment. We observe all applicable laws and regulations regarding the protection of our environment and all requests related to the environment to which we have agreed. We are committed to the prevention of all forms of pollution.



3