



Features

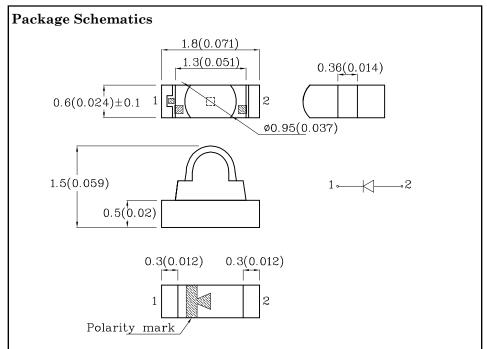
- Ideal for indication light on hand held products
- Long life and robust package
- Standard Package: 4,000pcs/ Reel
- MSL (Moisture Sensitivity Level): 3
- RoHS compliant







ATTENTION OBSERVE PRECAUTIONS FOR HANDLING ELECTROSTATIC DISCHARGE SENSITIVE DEVICES



Notes:

- 1. All dimensions are in millimeters (inches).
- 2. Tolerance is $\pm 0.15(0.006")$ unless otherwise noted.
- 3. Specifications are subject to change without notice.

Absolute Maximum Ratings (T _A =25°C)	Blue (InGaN)	Unit		
Reverse Voltage	V_{R}	5	V	
Forward Current	I_{F}	20	mA	
Forward Current (Peak) 1/10 Duty Cycle 0.1ms Pulse Width	i_{FS}	100	mA	
Power Dissipation	P_{D}	80	mW	
Operating Temperature T _A		-40 ~ +85	°C	
Storage Temperature	Tstg	-40 ~ +85	C	
Electrostatic Discharge Threshold (HBM)	250	V		

A Relative Humidity between 40% and 60% is recommended in ESD-protected work areas to reduce static build up during assembly process (Reference JEDEC/JESD625-A and JEDEC/J-STD-033)

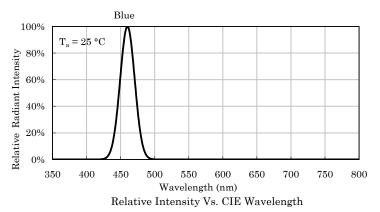
Operating Characteristics (T _A =25°C)		Blue (InGaN)	Unit
Forward Voltage (Typ.) (I _F =20mA)	V_{F}	3.3	V
Forward Voltage (Max.) (I _F =20mA)	V_{F}	4	V
Reverse Current (Max.) $(V_R=5V)$	I_{R}	50	uA
Wavelength of Peak Emission CIE127-2007* (Typ.) (I _F =20mA)	λР	460*	nm
Wavelength of Dominant Emission CIE127-2007* (Typ.) $(I_F=20\text{mA})$	λD	465*	nm
Spectral Line Full Width At Half-Maximum (Typ.) (I _F =20mA)	$\triangle \lambda$	25	nm
Capacitance (Typ.) (V _F =0V, f=1MHz)	C	100	pF

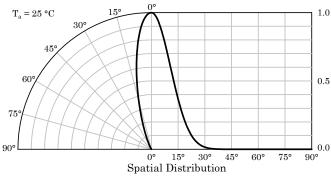
Part Number	Emitting Color	Emitting Material	Lens-color	$\begin{array}{c} { m CIE}127 \\ { m (I_F=2)} \end{array}$		Wavelength CIE127-2007* nm λP	Viewing Angle 20 1/2
				min.	typ.		
XZCBD168W	Blue	InGaN	Water Clear	120*	317*	460*	25°

^{*}Luminous intensity value and wavelength are in accordance with CIE127-2007 standards.



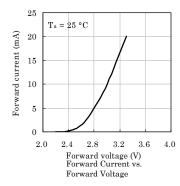


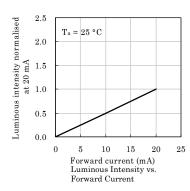


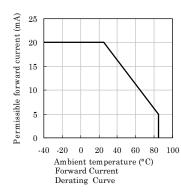


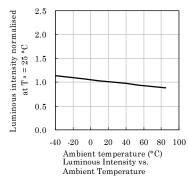
1.8 x 0.6 mm Right Angle SMD Chip LED Lamp

❖ Blue



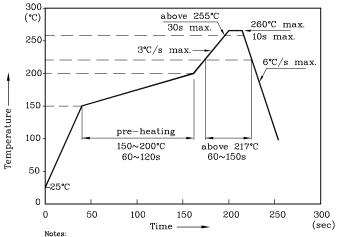






LED is recommended for reflow soldering and soldering profile is shown below.

Reflow Soldering Profile for SMD Products (Pb-Free Components)



- 1. All temperatures refer to the center of the package,
- measured on the package body surface facing up during reflow.

 2. Do not apply any stress to the LED during high temperature conditions.

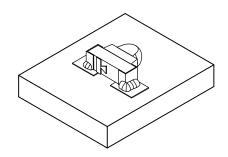
 3. Maximum number of soldering passes: 2

1.8 x 0.6 mm Right Angle SMD Chip LED Lamp

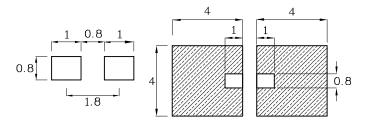




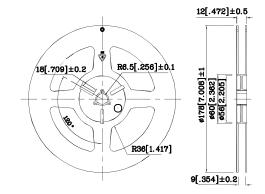
❖ The device has a single mounting surface. The device must be mounted according to the specifications.



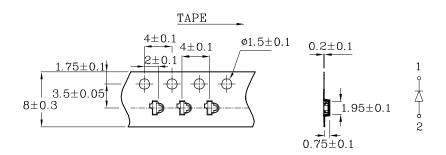
❖ Recommended Soldering Pattern (Units: mm; Tolerance: ± 0.1)



❖ Reel Dimension



❖ Tape Specification (Units:mm)



Remarks:

If special sorting is required (e.g. binning based on forward voltage, Luminous intensity / luminous flux, or wavelength), the typical accuracy of the sorting process is as follows:

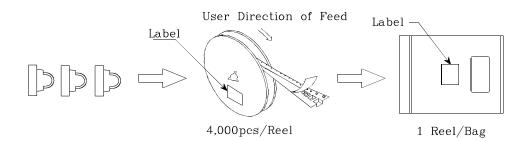
- 1. Wavelength: +/-1nm
- 2. Luminous intensity / luminous flux: +/-15%
- 3. Forward Voltage: +/-0.1V

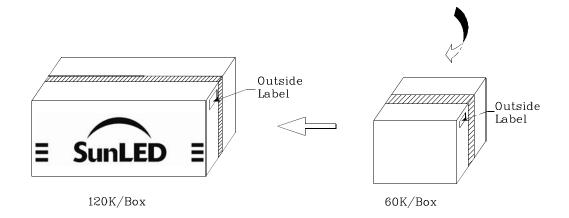
Note: Accuracy may depend on the sorting parameters.






PACKING & LABEL SPECIFICATIONS







TERMS OF USE

- 1. Data presented in this document reflect statistical figures and should be treated as technical reference only.
- $2. \ Contents \ within \ this \ document \ are \ subject \ to \ improvement \ and \ enhancement \ changes \ without \ notice.$
- 3. The product(s) in this document are designed to be operated within the electrical and environmental specifications indicated on the datasheet. User accepts full risk and responsibility when operating the product(s) beyond their intended specifications.
- 4. The product(s) described in this document are intended for electronic applications in which a person's life is not reliant upon the LED. Please consult with a SunLED representative for special applications where the LED may have a direct impact on a person's life.
- 5. The contents within this document may not be altered without prior consent by SunLED.
- 6. Additional technical notes are available at http://www.SunLEDusa.com/TechnicalNotes.asp

Jan 04, 2017

XDSB9076 V1-Z Layout: Maggie L.