

### Part Number: XZCBDMDK54W-4

2.0x1.25mm SMD CHIP LED LAMP

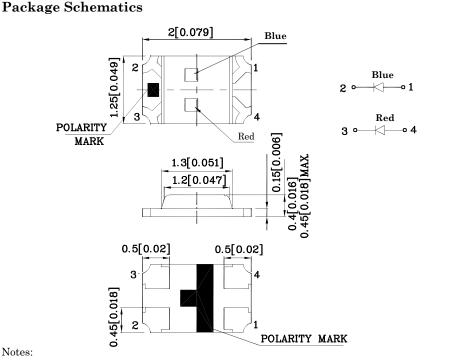
### Features

- Ideal for indication light on hand held products
- Long life and robust package
- Standard Package: 2,000pcs/ Reel
- $\bullet$  MSL (Moisture Sensitivity Level): 3
- RoHS compliant





ATTENTION OBSERVE PRECAUTIONS FOR HANDLING ELECTROSTATIC DISCHARGE SENSITIVE DEVICES



1. All dimensions are in millimeters (inches).

2. Tolerance is  $\pm 0.1 (0.004")$  unless otherwise noted.

3. Specifications are subject to change without notice.

Absolute Maximum Ratings (T <sub>A</sub> =25°C)		Blue (InGaN)	Red (AlGaInP)	Unit
Reverse Voltage	$V_{\mathrm{R}}$	5	5	V
Forward Current	$\mathrm{I}_\mathrm{F}$	30	30	mA
Forward Current (Peak) 1/10 Duty Cycle 0.1ms Pulse Width	ifs	150	185	mA
Power Dissipation	$\mathbf{P}_{\mathrm{D}}$	120	75	mW
Electrostatic Discharge Thresh- old (HBM)		250	3000	V
Operating Temperature	$T_{\rm A}$	-40 ~ +85		°C
Storage Temperature	Tstg	-40 ~	- +85	-0

A Relative Humidity between 40% and 60% is recommended in ESD-protected work areas to reduce static build up during assembly process (Reference JEDEC/JESD625-A and JEDEC/J-STD-033)

Operating Characteristics (T <sub>A</sub> =25°C)		Blue (InGaN)	Red (AlGaInP)	Unit
Forward Voltage (Typ.) (I <sub>F</sub> =20mA)	$V_{\rm F}$	3.3	1.95	v
Forward Voltage (Max.) (I <sub>F</sub> =20mA)	$V_{\rm F}$	4	2.5	v
Reverse Current (Max.) $(V_R=5V)$	$I_R$	50	10	μА
Wavelength of Peak Emission CIE127-2007* (Typ.) (I <sub>F</sub> =20mA)	λP	460*	645*	nm
Wavelength of Dominant Emission CIE127-2007* (Typ.) (I <sub>F</sub> =20mA)	λD	465*	630*	nm
Spectral Line Full Width At Half-Maximum (Typ.) (I <sub>F</sub> =20mA)	$ riangle\lambda$	25	28	nm
Capacitance (Typ.) (V <sub>F</sub> =0V, f=1MHz)	С	100	35	pF

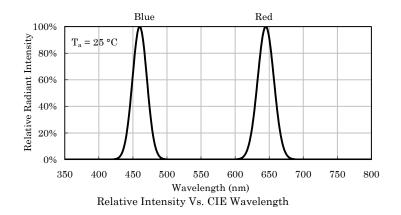
Part Number	Emitting Color	Emitting Material	Lens-color	Luminous Intensity CIE127-2007* (I <sub>F</sub> =20mA) mcd		Wavelength CIE127-2007* nm λP	Viewing Angle 20 1/2
				min.	typ.		
XZCBDMDK54W-4 ———	Blue	InGaN	Water Clear	40 40*	79 79*	460*	120°
	Red	AlGaInP		120 40*	248 79*	645*	

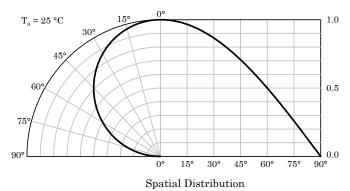
\*Luminous intensity value and wavelength are in accordance with CIE127-2007 standards. Feb 28.2019

XDSB5301 V6-X Layout: Maggie L.

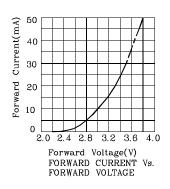


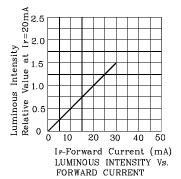
2.0x1.25mm SMD CHIP LED LAMP

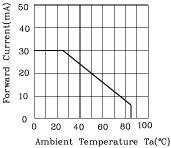


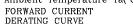


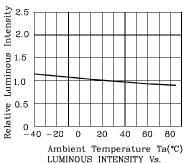
### ✤ Blue





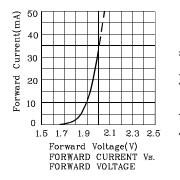


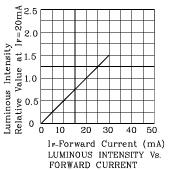


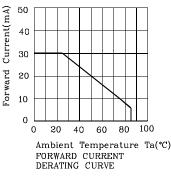


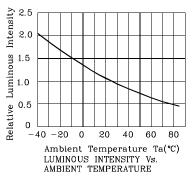
AMBIENT TEMPERATURE

### \* Red



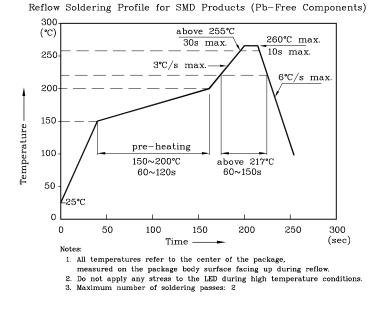




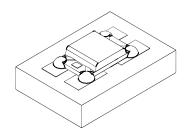




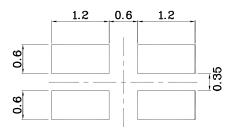
# LED is recommended for reflow soldering and soldering profile is shown below.



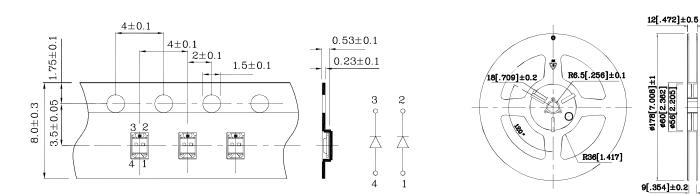
✤ The device has a single mounting surface. The device must be mounted according to the specifications.



Recommended Soldering Pattern (Units : mm; Tolerance: ± 0.1)



### Reel Dimension



#### Remarks:

If special sorting is required (e.g. binning based on forward voltage, Luminous intensity / luminous flux, or wavelength), the typical accuracy of the sorting process is as follows:

1. Wavelength: +/-1nm

2. Luminous intensity / luminous flux: +/-15%

Tape Specification (Units : mm)

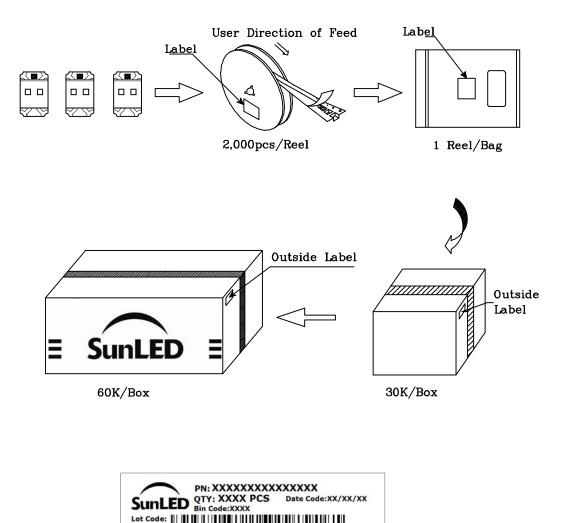
TAPE

3. Forward Voltage: +/-0.1V

Note: Accuracy may depend on the sorting parameters.



## **PACKING & LABEL SPECIFICATIONS**



(33P) BIN CODE:XXXX

RoHS Compli

(9D) D/C:XXXX

Q) QTY:XXXX

### TERMS OF USE

1. Data presented in this document reflect statistical figures and should be treated as technical reference only.

(4L) COO:CN

(SP)XXXXXXXXXXX

- 2. Contents within this document are subject to improvement and enhancement changes without notice.
- 3. The product(s) in this document are designed to be operated within the electrical and environmental specifications indicated on the datasheet. User accepts full risk and responsibility when operating the product(s) beyond their intended specifications.

(1T) L/C:XXXXXXXXXXXXXXXX

- 4. The product(s) described in this document are intended for electronic applications in which a person's life is not reliant upon the LED. Please
- consult with a SunLED representative for special applications where the LED may have a direct impact on a person's life. 5. The contents within this document may not be altered without prior consent by SunLED.
- Additional technical notes are available at <u>https://www.SunLEDusa.com/TechnicalNotes.asp</u>

Feb 28,2019