### **Features**

 $\bullet$  Ideal for indication light on hand held products

www.SunLEDusa.com

• Long life and robust package

• Variety of lens types and color choices available

 $\bullet$  Package: 2000pcs / reel

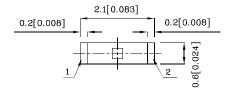
• Moisture sensitivity level : level 3

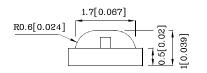
• RoHS compliant



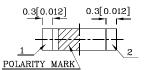


# Package Schematics









#### Notes:

- 1. All dimensions are in millimeters (inches).
- 2. Tolerance is  $\pm 0.1(0.004")$  unless otherwise noted.
- 3. Specifications are subject to change without notice.

Absolute Maximum Ratings (T <sub>A</sub> =25°C)		MG (GaP)	Unit	
Reverse Voltage	$V_{\mathrm{R}}$	5	V	
Forward Current	$I_{\mathrm{F}}$	25	mA	
Forward Current (Peak) 1/10 Duty Cycle 0.1ms Pulse Width	ifs	140	mA	
Power Dissipation	$P_{D}$	62.5	mW	
Operating Temperature	$T_{\rm A}$	-40 ~ +85	°C	
Storage Temperature	Tstg	-40 ~ +85		

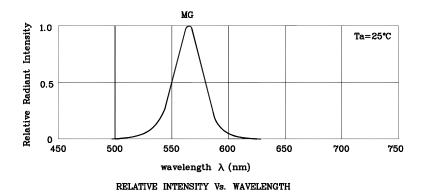
Operating Characteristics (T <sub>A</sub> =25°C)		MG (GaP)	Unit
Forward Voltage (Typ.) (I <sub>F</sub> =20mA)	$V_{\mathrm{F}}$	2.2	V
Forward Voltage (Max.) (I <sub>F</sub> =20mA)	$V_{\mathrm{F}}$	2.5	V
Reverse Current (Max.) $(V_R=5V)$	${ m I}_{ m R}$	10	uA
Wavelength of Peak Emission (Typ.) (I <sub>F</sub> =20mA)	λΡ	565	nm
Wavelength of Dominant Emission (Typ.) (I <sub>F</sub> =20mA)	λD	568	nm
Spectral Line Full Width At Half-Maximum (Typ.) (I <sub>F</sub> =20mA)	$\triangle \lambda$	30	nm
Capacitance (Typ.) (V <sub>F</sub> =0V, f=1MHz)	С	15	pF

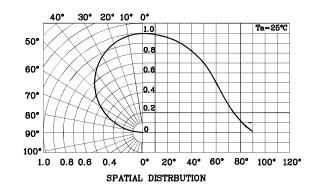
Part Number	Emitting Color	Emitting Material	Lens-color	$egin{array}{ll} { m Luminous} & & { m Intensity} & & { m (I_F=20mA)} & & { m mcd} & & { m mcd} & & { m } \end{array}$		Wavelength nm λP	Viewing Angle 20 1/2
				min.	typ.		
XZMG74W	Green	GaP	Water Clear	8	14	565	120°

Mar 28,2011 XDSA1426 V7 Layout: Maggie L.

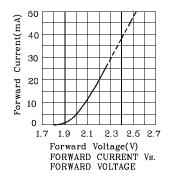


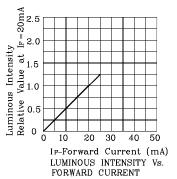


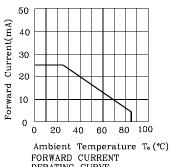


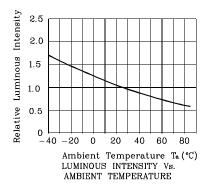


# **♦** MG



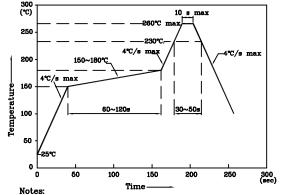






# LED is recommended for reflow soldering and soldering profile is shown below.

Reflow Soldering Profile for SMD Products (Pb-Free Components)



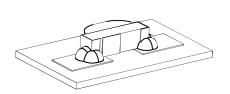
- 1. Maximum soldering temperature should not exceed 260°C
- 2. Recommended reflow temperature: 145°C-260°C
- 3. Do not put stress to the epoxy resin during high temperatures conditions

Mar 28,2011

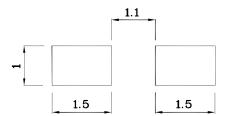




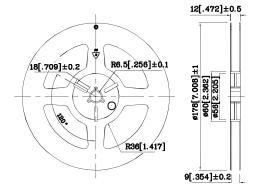
❖ The device has a single mounting surface. The device must be mounted according to the specifications.



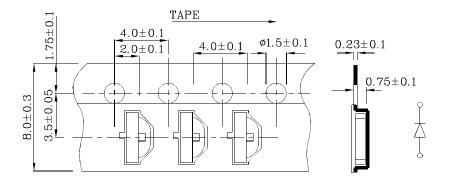
# **♦** Recommended Soldering Pattern (Units: mm; Tolerance: ± 0.1)



# **❖** Reel Dimension



# **❖** Tape Specification (Units:mm)



# Remarks:

If special sorting is required (e.g. binning based on forward voltage, Luminous intensity / luminous flux, or wavelength), the typical accuracy of the sorting process is as follows:

- 1. Wavelength: +/-1nm
- 2. Luminous intensity / luminous flux: +/-15%
- 3. Forward Voltage: +/-0.1V

Note: Accuracy may depend on the sorting parameters.

Mar 28,2011

XDSA1426 V7 Layout: Maggie L.



# PACKING & LABEL SPECIFICATIONS

www.SunLEDusa.com

