

3.0x2.0mm SURFACE MOUNT LED

LAMP

Features

- 3.0mm x 2.0mm, 1.3mm high, only minimum space required.
- Suitable for compact optoelectronic applications.
- Low power consumption.
- Package: 2000pcs / reel.
- $\bullet\,$ Moisture sensitivity level : level 3.
- RoHS compliant.

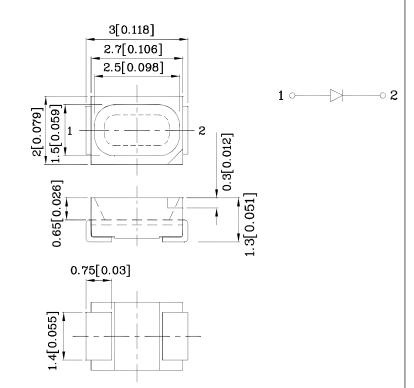






- 1. All dimensions are in millimeters (inches).
- 2. Tolerance is $\pm 0.2 (0.008")$ unless otherwise noted.
- 3. Specifications are subject to change without notice.

Absolute Maximum Ratings (TA=25°C)		MR (GaAlAs)	Unit	
Reverse Voltage	$V_{\rm R}$	5	V	
Forward Current	IF	30	mA	
Forward Current (Peak) 1/10 Duty Cycle 0.1ms Pulse Width	ifs	155	mA	
Power Dissipation	PD	75	mW	
Operating Temperature	TA	-40 ~ +85	°C	
Storage Temperature	Tstg	-40 ~ +85		



Operating Characteristi (TA=25°C)	MR (GaAlAs)	Unit	
Forward Voltage (Typ.) (IF=20mA)	VF	1.85	V
Forward Voltage (Max.) (IF=20mA)	VF	2.5	V
Reverse Current (Max.) (V _R =5V)	IR	10	uA
Wavelength Of Peak Emission (Typ.) (IF=20mA)	λΡ	660	nm
Wavelength Of Dominant Emission (Typ.) (IF=20mA)	λ D	640	nm
Spectral Line Full Width At Half-Maximum (Typ.) (IF=20mA)	Δλ	20	nm
Capacitance (VF=0V, f=1MHz)	С	45	pF

Part Number	Emitting Color	Emitting Material	Lens-color	Luminous Intensity (IF=20mA) mcd		Wavelength nm λ P	Viewing Angle 2 0 1/2
				min.	typ.		
XZMR105SA	Red	GaAlAs	Water Clear	80	148	660	125°

Published Date : AUG 27, 2010 Drawing No : XDSB5163 V1 Checked : B.L.LIU P.1/5



 $3.0 \mathrm{x} 2.0 \mathrm{mm}$ SURFACE MOUNT LED

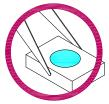
LAMP

Handling Precautions

Compare to epoxy encapsulant that is hard and brittle, silicone is softer and flexible. Although its characteristic significantly reduces thermal stress, it is more susceptible to damage by external mechanical force.

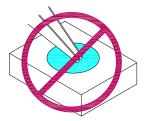
As a result, special handling precautions need to be observed during assembly using silicone encapsulated LED products. Failure to comply might lead to damage and premature failure of the LED.

1. Handle the component along the side surfaces by using forceps or appropriate tools.

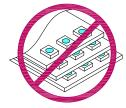


2. Do not directly touch or handle the silicone lens surface. It may damage the internal circuitry.

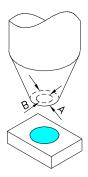




3. Do not stack together assembled PCBs containing exposed LEDs. Impact may scratch the silicone lens or damage the internal circuitry.



- 4. The outer diameter of the SMD pickup nozzle should not exceed the size of the LED to prevent air leaks. The inner diameter of the nozzle should be as large as possible.
- 5. A pliable material is suggested for the nozzle tip to avoid scratching or damaging the LED surface during pickup.
- 6. The dimensions of the component must be accurately programmed in the pick-and-place machine to insure precise pickup and avoid damage during production.

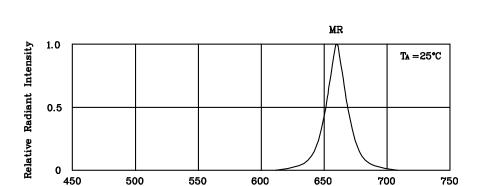


Published Date : AUG 27, 2010 Drawing No : XDSB5163 V1 Checked : B.L.LIU P.2/5



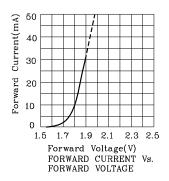
3.0x2.0mm SURFACE MOUNT LED

LAMP

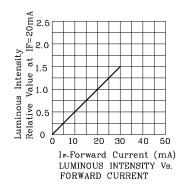


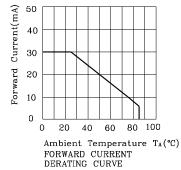
wavelength λ (nm) RELATIVE INTENSITY Vs. WAVELENGTH

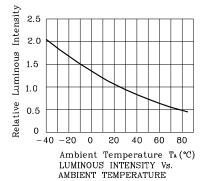
♦ MR

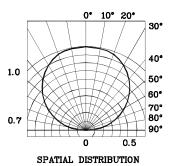


450









Published Date: AUG 27, 2010 Drawing No: XDSB5163 V1Checked: B.L.LIU P.3/5

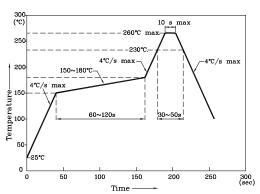


3.0x2.0mm SURFACE MOUNT LED

LAMP

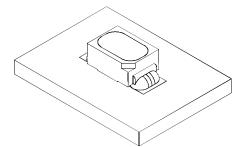
Reflow soldering is recommended and the soldering profile is shown below. Other soldering methods are not recommended as they might cause damage to the product.

Reflow Soldering Profile For Lead-free SMT Process.

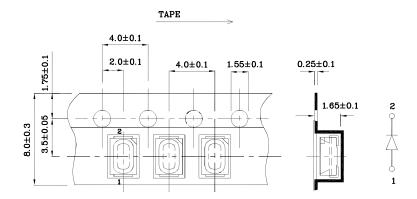


NOTES:

- Maximum soldering temperature should not exceed 260°c.
- 2. Recommended reflow temperature: 145°c-260°c.
- 3. Do not put stress to the epoxy resin during high temperatures conditions.
- **❖** Recommended Soldering Pattern (Units: mm; Tolerance: ±0.1)
 - 5 S 1.4 1.4
- ❖ The device has a single mounting surface. The device must be mounted according to the specifications.



❖ Tape Specification (Units:mm)



Remarks:

If special sorting is required (e.g. binning based on forward voltage, Luminous intensity / luminous flux, or wavelength), the typical accuracy of the sorting process is as follows:

- 1. Wavelength: +/-1nm
- 2. Luminous intensity / luminous flux: +/-15%
- 3. Forward Voltage: +/-0.1V

Note: Accuracy may depend on the sorting parameters.

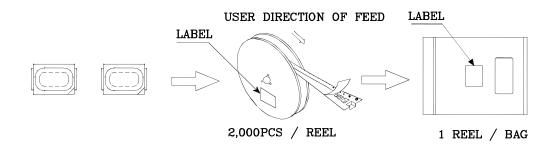


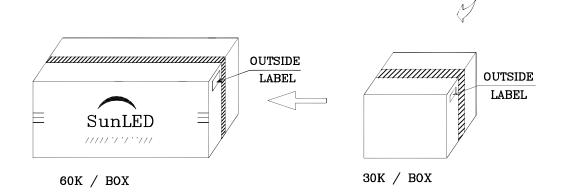
3.0x2.0mm SURFACE MOUNT LED

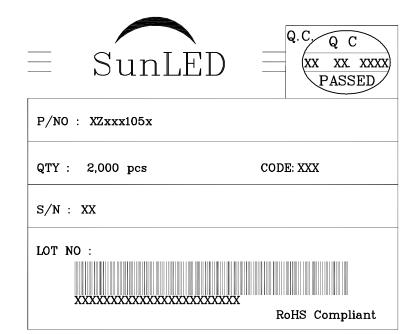
LAMP

PACKING & LABEL SPECIFICATIONS

XZMR105SA







Published Date : AUG 27, 2010 Drawing No : XDSB5163 V1 Checked : B.L.LIU P.5/5