

Part Number: XZMYKVG56W

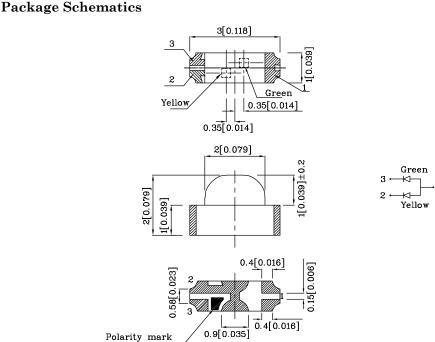
3.0mmx1.0mm RIGHT ANGLE SMD CHIP LED LAMP

Features

- Ideal for indication light on hand held products
- Long life and robust package
- Standard Package: 2,000pcs/ Reel
- MSL (Moisture Sensitivity Level): 3
- RoHS compliant



ELECTROSTATIC DISCHARGE SENSITIVE DEVICES





1. All dimensions are in millimeters (inches).

2. Tolerance is $\pm 0.15 (0.006")$ unless otherwise noted.

3. Specifications are subject to change without notice.

Absolute Maximum Ratings (T _A =25°C)		Yellow (AlGaInP)	Green (AlGaInP)	Unit
Reverse Voltage	VR	5	5	V
Forward Current	$I_{\rm F}$	30	30	mA
Forward Current (Peak) 1/10 Duty Cycle 0.1ms Pulse Width	ifs	175	150	mA
Power Dissipation	PD	75	75	mW
Operating Temperature	$T_{\rm A}$	-40 ~ +85		°C
Storage Temperature	Tstg	-40 ~ +85		1-0

A Relative Humidity between 40% and 60% is recommended in ESD-protected work areas to reduce static build up during assembly process (Reference JEDEC/JESD625-A and JEDEC/J-STD-033)

Operating Characteristics (T _A =25°C)	Yellow (AlGaInP)	Green (AlGaInP)	Unit	
Forward Voltage (Typ.) (I _F =20mA)	$V_{\rm F}$	2	2.1	v
Forward Voltage (Max.) (I _F =20mA)	$V_{\rm F}$	2.5	2.5	v
Reverse Current (Max.) (V _R =5V)	I_R	10	10	uA
Wavelength of Peak Emission CIE127-2007* (Typ.) (I _F =20mA)	λP	590*	574*	nm
Wavelength of Dominant Emission CIE127-2007* (Typ.) (I _F =20mA)	λD	590*	570*	nm
Spectral Line Full Width At Half-Maximum (Typ.) (I _F =20mA)	$ riangle \lambda$	20	20	nm
Capacitance (Typ.) (V _F =0V, f=1MHz)	С	20	15	pF

Part Number	Emitting Color	Emitting Material	Lens-color	Luminous Intensity CIE127-2007* (I _F =20mA) mcd		Wavelength CIE127-2007* nm λP	Viewing Angle 20 1/2
				min.	typ.		
XZMYKVG56W —	Yellow	AlGaInP	Water Clear -	80*	118*	590*	140°
	Green	AlGaInP		40*	69*	574*	

 ${\rm *Luminous\ intensity\ value\ and\ wavelength\ are\ in\ accordance\ with\ CIE127 {\rm \cdot}2007\ standards.}$

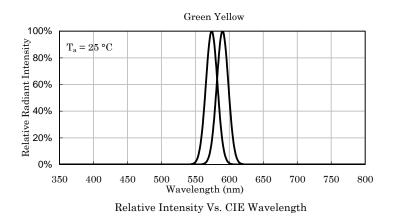
Oct 17,2018

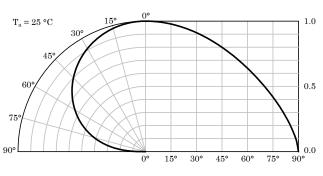
XDSA7045 V8-Z Layout: Maggie L.



Part Number: XZMYKVG56W 3.0mmx1.0mm RIGHT ANGLE SMD CHIP LED

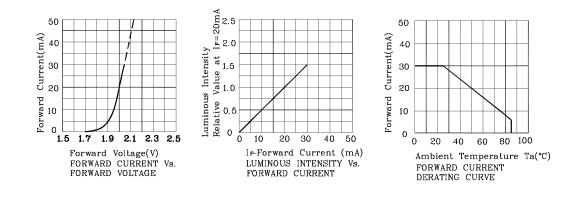
LAMP

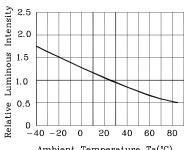




Spatial Distribution

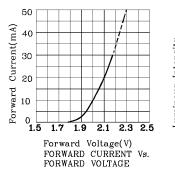
Yellow

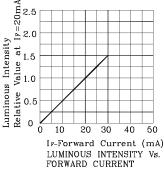


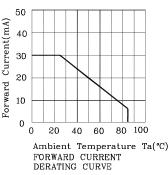


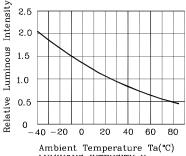


Green









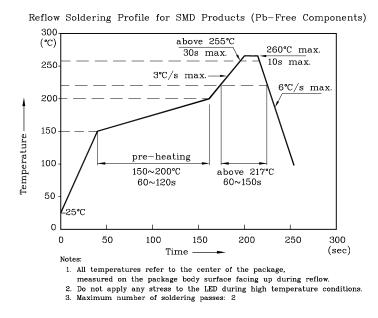
LUMINOUS INTENSITY Vs. AMBIENT TEMPERATURE



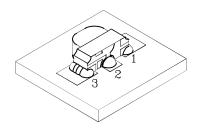
Part Number: XZMYKVG56W

3.0mmx1.0mm RIGHT ANGLE SMD CHIP LED LAMP

LED is recommended for reflow soldering and soldering profile is shown below.

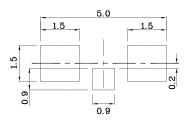


✤ The device has a single mounting surface. The device must be mounted according to the specifications.



Recommended Soldering Pattern (Units : mm; Tolerance: ± 0.1)

Reel Dimension



Tape Specification (Units : mm)

TAPE 12[.472]±0.5 $4.0{\pm}0.1$.75±0.1 2.0±0.1 4.0 ± 0.1 Ø1.5±0.1 0.23±0.1 R6.5[.256]±0,1 18[.709]±0.2 78[7.008]±1 362 1.2 ± 0.1 c 2 З 3.5 ± 0.05 8.0±0.3 R36[1.417] 9[.354]±0.2

Remarks:

If special sorting is required (e.g. binning based on forward voltage, Luminous intensity / luminous flux, or wavelength),

the typical accuracy of the sorting process is as follows:

1. Wavelength: +/-1nm

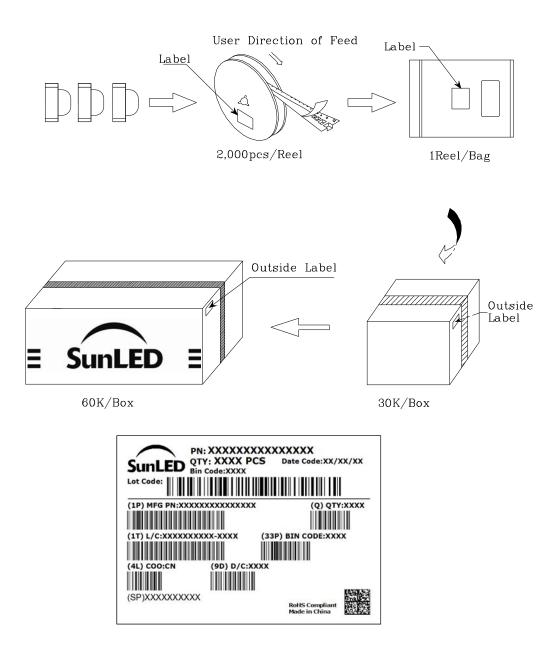
2. Luminous intensity / luminous flux: +/-15%

3. Forward Voltage: +/-0.1V $\,$

Note: Accuracy may depend on the sorting parameters.



PACKING & LABEL SPECIFICATIONS



TERMS OF USE

- 1. Data presented in this document reflect statistical figures and should be treated as technical reference only.
- 2. Contents within this document are subject to improvement and enhancement changes without notice.
- 3. The product(s) in this document are designed to be operated within the electrical and environmental specifications indicated on the datasheet. User accepts full risk and responsibility when operating the product(s) beyond their intended specifications.
- 4. The product(s) described in this document are intended for electronic applications in which a person's life is not reliant upon the LED. Please consult with a SunLED representative for special applications where the LED may have a direct impact on a person's life.
- 5. The contents within this document may not be altered without prior consent by SunLED.
- 6. Additional technical notes are available at https://www.SunLEDusa.com/TechnicalNotes.asp

Oct 17,2018