

## Part Number: XZVGMYK53W-9

1.6x0.8x0.5mm BI-COLOR SURFACE MOUNT LED

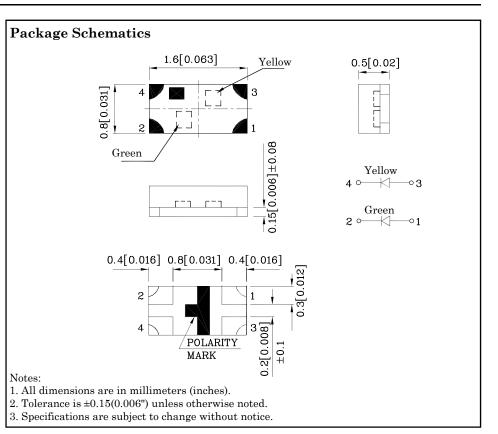
#### Features

- 1.6mm X 0.8mm SMD LED
- Package height: 0.5mm
- IR-reflow compatible
- Standard Package: 2,000pcs/ Reel
- MSL (Moisture Sensitivity Level): 3
- RoHS compliant





ATTENTION OBSERVE PRECAUTIONS FOR HANDLING ELECTROSTATIC DISCHARGE SENSITIVE DEVICES



**Absolute Maximum Ratings** Green Yellow Unit (T<sub>A</sub>=25°C) (AlGaInP) (AlGaInP) **Reverse** Voltage  $V_{R}$  $\mathbf{5}$  $\mathbf{5}$ V Forward Current  $\mathbf{I}_{\mathrm{F}}$ 30 30 mА Forward Current (Peak) 1/10 Duty Cycle ifs 150175mА 0.1ms Pulse Width mW Power Dissipation  $P_{D}$ 7575**Operating Temperature**  $T_A$  $-40 \sim +85$ °C Storage Temperature Tstg  $\text{-}40 \sim +85$ 

A Relative Humidity between 40% and 60% is recommended in ESD-protected work areas to reduce static build up during assembly process (Reference JEDEC/JESD625-A and JEDEC/J-STD-033)

Operating Characteristics (T <sub>A</sub> =25°C)	Green (AlGaInP)	Yellow (AlGaInP)	Unit	
Forward Voltage (Typ.) (I <sub>F</sub> =20mA)	$V_{\mathrm{F}}$	2.1	2	v
Forward Voltage (Max.) (I <sub>F</sub> =20mA)	$V_{\mathrm{F}}$	2.5	2.5	v
Reverse Current (Max.) $(V_R=5V)$	$I_R$	10	10	μА
Wavelength of Peak Emission CIE127-2007*(Typ.) (I <sub>F</sub> =20mA)	λP	574*	590*	nm
Wavelength of Dominant Emission CIE127-2007*(Typ.) (I <sub>F</sub> =20mA)	λD	570*	590*	nm
Spectral Line Full Width At Half-Maximum (Typ.) (I <sub>F</sub> =20mA)	$ riangle\lambda$	20	20	nm
Capacitance (Typ.) (V <sub>F</sub> =0V, f=1MHz)	С	15	20	pF

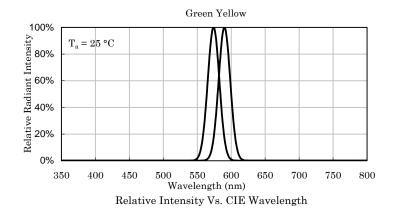
Part Number	Emitting Color	Emitting Material	Lens-color	Luminous Intensity CIE127-2007* (I <sub>F</sub> =20mA) mcd		Wavelength CIE127-2007* nm λP	Viewing Angle 20 1/2
				min.	typ.		
XZVGMYK53W-9 —	Green	AlGaInP	Water Clear	20*	49*	574*	130°
	Yellow	AlGaInP		80*	148*	590*	

\*Luminous intensity value and wavelength are in accordance with CIE127-2007 standards.

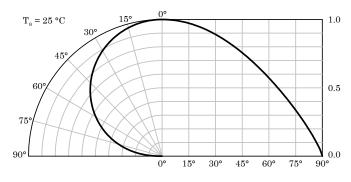
Feb 28,2019

XDSB6069 V6-Z Layout: Maggie L.



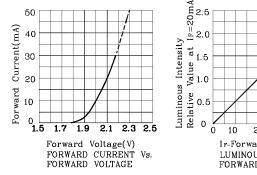


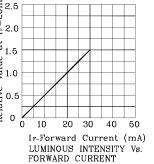
1.6x0.8x0.5mm BI-COLOR SURFACE MOUNT LED

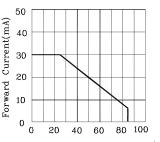




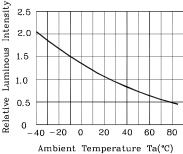
## Green





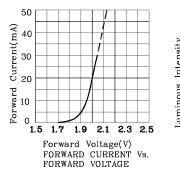


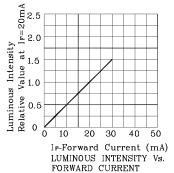
Ambient Temperature Ta(°C) FORWARD CURRENT DERATING CURVE

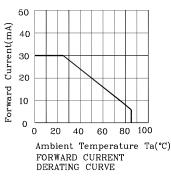


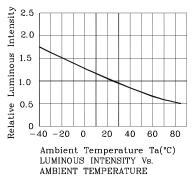
LUMINOUS INTENSITY Vs. AMBIENT TEMPERATURE

## Yellow



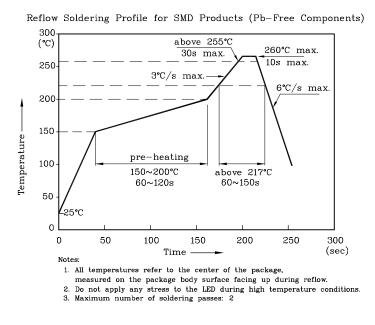




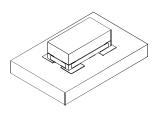




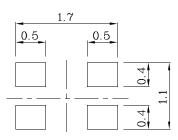
# LED is recommended for reflow soldering and soldering profile is shown below.



✤ The device has a single mounting surface. The device must be mounted according to the specifications.

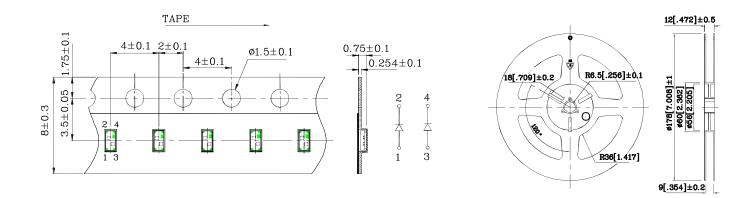


### Recommended Soldering Pattern (Units : mm; Tolerance: ± 0.1)



## Tape Specification (Units : mm)

## Reel Dimension



Remarks:

If special sorting is required (e.g. binning based on forward voltage, Luminous intensity / luminous flux, or wavelength), the typical accuracy of the sorting process is as follows:

1. Wavelength: +/-1nm

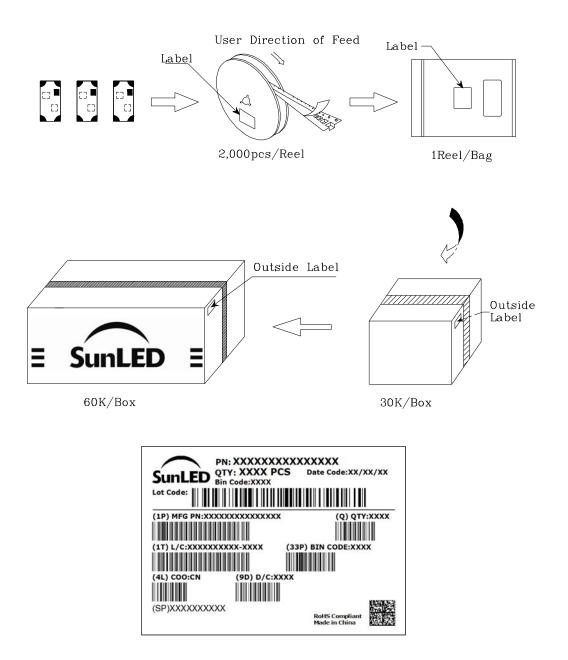
2. Luminous intensity / luminous flux: +/-15%

3. Forward Voltage: +/-0.1V

Note: Accuracy may depend on the sorting parameters.



## **PACKING & LABEL SPECIFICATIONS**



#### TERMS OF USE

- 1. Data presented in this document reflect statistical figures and should be treated as technical reference only.
- 2. Contents within this document are subject to improvement and enhancement changes without notice.
- 3. The product(s) in this document are designed to be operated within the electrical and environmental specifications indicated on the datasheet. User accepts full risk and responsibility when operating the product(s) beyond their intended specifications.
- 4. The product(s) described in this document are intended for electronic applications in which a person's life is not reliant upon the LED. Please consult with a SunLED representative for special applications where the LED may have a direct impact on a person's life.
- 5. The contents within this document may not be altered without prior consent by SunLED.
- 6. Additional technical notes are available at https://www.SunLEDusa.com/TechnicalNotes.asp

Feb 28,2019

XDSB6069 V6-Z Layout: Maggie L.